# CHOICE BASED CREDIT SYSTEM B.Sc. BOTANY HONOURS

Passed in the Board of Studies in Life Sciences, Dibrugarh University held on  $8^{th}$  April, 2019.

# SCHEME AND SYLLABUS FOR CHOICE BASED CREDIT SYSTEM FOR B.Sc. HONOURS BOTANY

Semester	Core Course(14)	Ability Enhancement Compulsory Course (2)	Skill Enhancement Course SEC (2)	Discipline Specific Elective DCE (4)	Generic Elective GE (4)
Ι	Microbiology and Phycology	English Communication / Environmental Science			GE-1
	Biomolecules and Cell Biology				
II	Mycology and Phytopathology	Environmental Science / English Communication			GE-2
	Archegoniate				
III	Anatomy of Angiosperms		SEC -1		GE-3
	Economic Botany				
	Genetics				
IV	Molecular Biology		SEC -2		GE-4
	Plant Ecology & Phytogeography				
	Plant Systematics				
V	Reproductive Biology of Angiosperms			DSE-1	
	Plant Physiology			DSE-2	
VI	Plant Metabolism			DSE -3	,
	Plant Biotechnology			DSE-4	

# **Important Notes**

- a) Practicals of each semester Core courses be clubbed together during end semester examinations, but separate marksheets of each practical core course should be prepared.
- b) Practicals of DSE in each semester (5<sup>th</sup> / 6<sup>th</sup>) be clubbed together during end semester

Semester	Course Code	Course	Course Name	Credits
I		Ability Enhancement Compulsory Course-I	English communications/ Environmental Science	2
	BC101T	Core course-I	Microbiology and Phycology	4
	BC101P	Core Course-I Practical	Microbiology and Phycology	2
	BC102T	Core course-II	Biomolecules and Cell Biology	4
	BC102P	Core Course-II Practical	Biomolecules and Cell Biology	2
	BG101T	Generic Elective -1 Theory	GE-1(T)	4
	BG101P	Generic Elective -1 Practical/Tutorial	GE-1(P)	2
II		Ability Enhancement Compulsory Course-II	English communications/Environmental Science	2
	BC203T	Core course-III	Mycology and Phytopathology	4
	BC203P	Core Course-III Practical	Mycology and Phytopathology	2
	BC204T	Core course-IV	Archegoniate	4
	BC204P	Core Course-IV Practical	Archegoniate	2
	BG202T	Generic Elective -2 Theory	GE-2(T)	4
	BG202P	Generic Elective -2 Practical	GE-2(P)	2
III	BC305T	Core course-V	Anatomy of Angiosperms	4
	BC305P	Core Course-V Practical	Anatomy of Angiosperms	2
	BC306T	Core course-VI	Economic Botany	4
	BC306P	Core Course-VI Practical	Economic Botany	2
	BC307T	Core course-VII	Genetics	4
	BC307P	Core Course-VII Practical	Genetics	2
	BS301	Skill Enhancement Course-1	SEC-1: Any one course from I to V  I. Biofertilizers II. Herbal Technology III. Nursery and Gardening IV. Floriculture V. Medicinal Botany	4
	BG303T	Generic Elective -3 Theory	GE-3(T)	4
	BG303P	Generic Elective -3 Practical	GE-3(P)	2
IV	BC408T	Core course-VIII	Molecular Biology	4
	BC408P	Course-VIII Practical	Molecular Biology	2
	BC409T	Core course-IX	Plant Ecology & Phytogeography	4
	BC409P	Course-IX Practical	Plant Ecology & Phytogeography	2
	BC410T	Core course-X	Plant Systematics	4
	BC410P	Core Course- X Practical	Plant Systematics	2
	BS402	Skill Enhancement Course-2	SEC-2: Any one course from VI to X VI. Plant Diversity and Human Welfare VII. Ethnobotany VIII. Mushroom Culture Technology IX. Intellectual Property Rights X. Tea Plantation and management	4
	BG404T	Generic Elective -4 Theory	GE-4(T)	4
	BG404P	Generic Elective -4 Practical	GE-4(P)	2
V	BC511T	Core course-XI	Reproductive Biology of Angiosperms	4

	BC511P	Core Course-XI Practical	Reproductive Biology of Angiosperms	2			
	BC512T	Core course-XII	Plant Physiology	4			
	BC512P	Core Course-XII Practical	Plant Physiology	2			
		Discipline Specific Elective: Students may opt any two of the following courses (Two Theory courses along with relevant Practical courses)					
	BD501T	Discipline Specific Elective -1	DSE-1: Analytical Techniques in Plant Sciences	4			
	BD501P	Discipline Specific Elective -1 Practical		2			
	BD502T	Discipline Specific Elective -2	DSE-2: Bioinformatics	4			
	BD502P	Discipline Specific Elective- 2 Practical/Tutorial		2			
	BD503T	Discipline Specific Elective -3	DSE-3: Research Methodology	4			
	BD503P	Discipline Specific Elective -3 Practical		2			
	BD504T	Discipline Specific Elective -4	DSE-4: Industrial and Environmental Microbiology	4			
	BD504P	Discipline Specific Elective -4 Practical		2			
VI	BC613T	Core course-XIII	Plant Metabolism	4			
	BC613P	Core Course-XIII Practical/Tutorial	Plant Metabolism	2			
	BC614T	Core course-XIV	Plant Biotechnology	4			
	BC614P	Core Course-XIV Practical/Tutorial	Plant Biotechnology	2			
		Discipline Specific Elective: Students may opt any two of the following courses (Two Theory courses along with relevant Practical courses)					
	BD605T	Discipline Specific Elective -5	DSE-5: Plant Breeding	4			
	BD605P	Discipline Specific Elective -5 Practical/Tutorial		2			
	BD606T	Discipline Specific Elective-6	DSE-6: Natural Resource Management	4			
	BD606P	Discipline Specific Elective -6 Practical/Tutorial		2			
	BD607T	Discipline Specific Elective -7	DSE-7: Horticultural Practices and Post-Harvest Technology	4			
	BD607P	Discipline Specific Elective -7 Practical/Tutorial		2			
	BD608T	Discipline Specific Elective-8	DSE-8: Biostatistics	4			
	BD608P	Discipline Specific Elective -8 Practical/Tutorial		2			
			•	Total: 140			


 $\label{eq:coding_pattern:} \begin{tabular}{ll} Coding pattern: B = Botany, C = Core Course, D = Discipline Specific Elective, G = General Elective, S = Skill Enhancement Course, T = Theory, P = Practical \\ \end{tabular}$ 

# **Generic Electives (Interdepartmental courses; to be opted by students of other departments)**

- I. Biodiversity (Microbes, Algae, Fungi and Archegoniate)
- II. Plant Ecology and Taxonomy
- III. Plant Anatomy and Embryology
- IV. Plant Physiology and Metabolism
- V. Economic Botany and Biotechnology
- VI. Environmental Biotechnology

CBCS Undergraduate Programme, 2018: Botany Honours (Last updated: 08-04-2019)

**Core Courses** 



Course Code: BC101T Core Course I: Microbiology and Phycology

The objective of this course is to provide knowledge to the students on various forms of microbes and algae - their characteristics and economic importance.

(Credits: Theory-4, Practical-2)

#### **THEORY**

Lectures: 60

#### Unit 1: Introduction to microbial world

Economic importance of viruses with reference to vaccine production, role in research, medicine and diagnostics, as causal organisms of plant diseases. Economic importance of bacteria with reference to their role in agriculture and industry (fermentation and medicine). (7 lectures)

# Unit 2: Bacteria

Discovery, general characteristics; Types-archaebacteria, eubacteria, wall-less forms (mycoplasma and spheroplasts); Cell structure; Nutritional types; Growth, Reproduction-vegetative, asexual and recombination (basic concept of conjugation, transformation and transduction). (7 lectures)

#### **Unit 3: Viruses**

Discovery, physiochemical and biological characteristics;, general structure with special reference to viroids and prions; DNA virus (T-phage), RNA virus (TMV). replication (general account), lytic and lysogenic cycle; outline of classification (Baltimore) (7 lectures)

# Unit 4: Algae

General characteristics; Ecology and distribution; range of thallus organization; Cell structure and components; cell wall, pigment system, reserve food (of only groups represented in the syllabus), flagella; methods of reproduction; Classification; criteria, system of Fritsch, and evolutionary classification of Lee (only upto groups); Significant contributions of important phycologists (F.E. Fritsch, G.M. Smith, R.N. Singh, T.V. Desikachary, H.D. Kumar, M.O.P. Iyengar). Role of algae in the environment, agriculture, biotechnology and industry. (11 lectures)

# Unit 5: Cyanophyta, Chlorophyta, Xanthophyta and Charophyta

Ecology and occurrence; Range of thallus organization; Cell structure; Reproduction, Morphology and life-cycle of *Nostoc* and *Vaucheria*. General characteristics; Occurrence; Range of thallus organization; Cell structure; Reproduction. Morphology and life-cycles of *Chlamydomonas, Volvox, Oedogonium, Coleochaete, Chara*.

Evolutionary significance of *Prochloron*.

(16 lectures)

# Unit 6: Phaeophyta and Rhodophyta

Characteristics; Occurrence; Range of thallus organization; Cell structure; Reproduction. Morphology and life-cycles of *Ectocarpus*, *Fucus*, *Gracilaria* and *Polysiphonia*.

(12 lectures)

# Course Code: BC101P Core Course I - Practical: Microbiology and Phycology

# Microbiology

- 1. Electron micrographs/Models of viruses T-Phage and TMV, Line drawings/ Photographs of Lytic and Lysogenic Cycle.
- 2. Types of Bacteria to be observed from temporary/permanent slides/photographs. Electron micrographs of bacteria, binary fission, endospore, conjugation, root Nodule.
- 3. Gram staining.

# **Phycology**

Study of vegetative and reproductive structures and semi-permanent slide preparations of *Nostoc*, Volvox, *Oedogonium*, *Coleochaete*, *Chara*, *Vaucheria*, *Ectocarpus*, *Fucus and Polysiphonia*, *Procholoron* through electron micrographs, temporary preparations, study of permanent slides.

- 1. Lee, R.E. (2008). Phycology, Cambridge University Press, Cambridge. 4<sup>th</sup> edition.
- 2. Wiley JM, Sherwood LM and Woolverton CJ. (2013) Prescott's Microbiology. 9<sup>th</sup> Edition. McGraw Hill International.
- 3. Kumar, H.D. (1999). Introductory Phycology. Affiliated East-West Press, Delhi.
- 4. Sahoo, D. (2000). Farming the ocean: seaweeds cultivation and utilization. Aravali International, New Delhi.
- 5. Campbell, N.A., Reece J.B., Urry L.A., Cain M.L., Wasserman S.A. Minorsky P.V., Jackson R.B. (2008). Biology, Pearson Benjamin Cummings, USA. 8<sup>th</sup> edition.
- 6. Pelczar, M.J. (2001) Microbiology, 5th edition, Tata McGraw-Hill Co, New Delhi.

# Course Code: BC102T Core Course II: Biomolecules and Cell Biology

The objective of this course is to expose the students on molecular organisations life and also discusses cellular and molecular processes of life.

(Credits: Theory-4, Practical-2)

# THEORY Lectures: 60

Unit 1: Biomolecules (20 lectures)

Types and significance of chemical bonds; Structure and properties of water; pH and buffers.

**Carbohydrates:** Nomenclature and classification; Monosaccharides; Disaccharides; Oligosaccharides and polysaccharides.

**Lipids:** Definition and major classes of storage and structural lipids; Fatty acids structure and functions; Essential fatty acids; Triacyl glycerols structure, functions and properties; Phosphoglycerides.

**Proteins:** Structure of amino acids; Levels of protein structure-primary, secondary, tertiary and quarternary; Protein denaturation and biological roles of proteins.

**Nucleic acids:** Structure of nitrogenous bases; Structure and function of nucleotides; Types of nucleic acids; Structure of A, B, Z types of DNA; Types of RNA; Structure of tRNA.

## Unit 2: Bioenergetics (4 lectures)

Laws of thermodynamics, concept of free energy, endergonic and exergonic reactions, coupled reactions, redox reactions. ATP: structure, its role as a energy currency molecule.

Unit 3: Enzymes (6 lectures)

Structure of enzyme: holoenzyme, apoenzyme, cofactors, coenzymes and prosthetic group; Classification of enzymes; Features of active site, substrate specificity, mechanism of action (activation energy, lock and key hypothesis, induced - fit theroy), Michaelis – Menten equation, enzyme inhibition and factors affecting enzyme activity.

# **Unit4: The cell, Cell wall and plasma membrane**

(8 lectures)

Cell as a unit of structure and function; Cell theory and its exception; Characteristics of prokaryotic and eukaryotic cells; Origin of eukaryotic cell (End symbiotic theory); Chromosome (types, structure and function). Chemistry, structure and function of Plant cell wall. Overview of membrane function; fluid mosaic model; Chemical composition of membranes; Membrane transport – Passive, active and facilitated transport, endocytosis and exocytosis.

# **Unit 5: Cell organelles**

(16 lectures)

**Nucleus:** Structure-nuclear envelope, nuclear pore complex, nuclear lamina, molecular organization of chromatin; nucleolus.

Cytoskeleton: Role and structure of microtubules, microfilaments and intermediary filament.

**Chloroplast, mitochondria and peroxisomes:** Structural organization; Function; Semiautonomous nature of mitochondria and chloroplast.

**Endomembrane system:** Endoplasmic Reticulum – Structure, targeting and insertion of proteins in the ER, protein folding, processing; Smooth ER and lipid synthesis, export of proteins and lipids; Golgi Apparatus – organization, protein glycosylation, protein sorting and export from Golgi Apparatus; Lysosomes

Unit 6: Cell division (6 lectures)

Phases of eukaryotic cell cycle, mitosis and meiosis; Regulation of cell cycle- checkpoints, role of protein kinases.

# Course Code: BC102P Core Course II - Practical: Biomolecules and Cell Biology

- 1. Qualitative tests for carbohydrates, reducing sugars, non-reducing sugars, lipids and proteins.
- 2. Study of plant cell structure with the help of epidermal peel mount of Onion/*Rhoeo/Crinum*.
- 3. Demonstration of the phenomenon of protoplasmic streaming in *Hydrilla* leaf.
- 4. Measurement of cell size by the technique of micrometry.
- 5. Counting the cells per unit volume with the help of haemocytometer. (Yeast/pollen grains).
- 6. Study of cell and its organelles with the help of electron micrographs.
- 7. Cytochemical staining of : DNA- Feulgen and cell wall in the epidermal peel of onion using Periodic Schiff's (PAS) staining technique.
- 8. Study the phenomenon of plasmolysis and deplasmolysis.
- 9. Study the effect of organic solvent and temperature on membrane permeability.
- 10. Study different stages of mitosis and meiosis.

- 1. Campbell, MK (2012) Biochemistry, 7th ed., Published by Cengage Learning
- 2. Campbell, PN and Smith AD (2011) Biochemistry Illustrated, 4th ed., Published by Churchill Livingstone
- 3. Tymoczko JL, Berg JM and Stryer L (2012) Biochemistry: A short course, 2nd ed., W.H.Freeman
- 4. Berg JM, Tymoczko JL and Stryer L (2011) Biochemistry, W.H.Freeman and Company
- 5. Nelson DL and Cox MM (2008) Lehninger Principles of Biochemistry, 5th Edition., W.H. Freeman and Company.
- 6. Karp, G. (2010). Cell Biology, John Wiley & Sons, U.S.A. 6 edition.
- 7. Hardin, J., Becker, G., Skliensmith, L.J. (2012). Becker's World of the Cell, Pearson Education Inc. U.S.A. 8th edition.
- 8. Cooper, G.M. and Hausman, R.E. (2009) The Cell: A Molecular Approach. 5th edition. ASM Press & Sunderland, Washington, D.C.; Sinauer Associates, MA.

# Semester-II

# Course Code: BC203T Core Course III: Mycology and Phytopathology

The objective of this course is to expose the students on the fungal world, different fungal diseases; their economic importances etc.

(Credits: Theory-4, Practical-2)

# THEORY Lectures: 60

# **Unit 1: Introduction to fungi**

(6 lectures)

General characteristics; Affinities with plants and animals; Thallus organization; Cell wall composition; Nutrition; Classification.

# Unit 2: Chytridiomycota, Zygomycota, Ascomycota and Basidiomycota (23 lecture)

Characteristic features; Ecology and significance; Thallus organisation; Reproduction; Life cycle with reference to *Synchytrium*, *Rhizopus*.

General characteristics (asexual and sexual fruiting bodies); Ecology; Life cycle, Heterokaryosis and parasexuality; Life cycle and classification with reference to *Saccharomyces, Aspergillus*, *Penicillium, Alternaria, Neurospora* and *Peziza*.

General characteristics; Ecology; Life cycle and Classification with reference to black stem rust on wheat *Puccinia* (Physiological Specialization), loose and covered smut (symptoms only), *Agaricus*; Bioluminescence, Fairy Rings and Mushroom Cultivation.

#### **Unit 3: Allied Fungi and Oomycota**

(7 lectures)

General characteristics; Status of Slime molds, Classification; Occurrence; Types of plasmodia; Types of fruiting bodies.

General characteristics; Ecology; Life cycle and classification with reference to *Phytophthora*, *Albugo*.

#### **Unit 4: Symbiotic associations**

(4 lectures)

Lichen – Occurrence; General characteristics; Growth forms and range of thallus organization; Nature of associations of algal and fungal partners; Reproduction; Mycorrhiza-Ectomycorrhiza, Endomycorrhiza and their significance.

#### **Unit 5: Applied Mycology**

(10 Lectures)

Role of fungi in biotechnology; Application of fungi in food industry (Flavour & texture, Fermentation, Baking, Organic acids, Enzymes, Mycoproteins); Secondary metabolites

(Pharmaceutical preparations); Agriculture (Biofertilizers); Mycotoxins; Biological control (Mycofungicides, Mycoherbicides, Mycoinsecticides, Myconematicides); Medical mycology.

# **Unit 6: Phytopathology**

(10 lectures)

Terms and concepts; General symptoms; Geographical distribution of diseases; Etiology; Symptomology; Host-Pathogen relationships; Disease cycle and environmental relation; prevention and control of plant diseases, and role of quarantine.

Bacterial diseases – Citrus canker and angular leaf spot of cotton. Viral diseases – Tobacco Mosaic viruses, vein clearing. Algal disease- Cephalurous, Fungal diseases – Early blight of potato, Black stem rust of wheat, White rust of crucifers.

# Course Code: BC203P Core Course III - Practical: Mycology and Phytopathology Practical

- 1. Introduction to the world of fungi (Unicellular, coenocytic/septate mycelium, ascocarps & basidiocarps).
- 2. *Rhizopus*: study of asexual stage from temporary mounts and sexual structures through permanent slides.
- 3. *Aspergillus* and *Penicillium*: study of asexual stage from temporary mounts. Study of Sexual stage from permanent slides/photographs.
- 4. *Peziza*: sectioning through ascocarp.
- 5. Alternaria: Specimens/photographs and temporary mounts.
- 6. *Puccinia*: Herbarium specimens of Black Stem Rust of Wheat and infected Barberry leaves; sections/ mounts of spores on wheat and permanent slides of both the hosts.
- 7. *Agaricus*: Specimens of button stage and full grown mushroom; sectioning of gills of *Agaricus*, fairy rings and bioluminescent mushrooms to be shown.
- 8. Study of phaneroplasmodium from actual specimens and /or photograph. Study of *Stemonitis sp*orangia.
- 9. *Albugo*: Study of symptoms of plants infected with *Albugo*; asexual phase study through section/ temporary mounts and sexual structures through permanent slides.
- 10. Lichens: Study of growth forms of lichens (crustose, foliose and fruticose) on different substrates. Study of thallus and reproductive structures (soredia and apothecium) through permanent slides. Mycorrhizae: ectomycorrhiza and endomycorrhiza (Photographs)

11. Phytopathology: Herbarium specimens of bacterial diseases; Citrus Canker; Angular leaf spot of cotton, Viral diseases: TMV, Vein clearing, Fungal diseases: Early blight of potato, Black stem rust of wheat and White rust of crucifers.

- 1. Agrios, G.N. (1997) Plant Pathology, 4th edition, Academic Press, U.K.
- 2. Alexopoulos, C.J., Mims, C.W., Blackwell, M. (1996). Introductory Mycology, John Wiley & Sons (Asia) Singapore. 4 edition.
- 3. Webster, J. and Weber, R. (2007). Introduction to Fungi, Cambridge University Press, Cambridge. 3 edition.
- 4. Sethi, I.K. and Walia, S.K. (2011). Text book of Fungi and Their Allies, Macmillan Publishers India Ltd.
- 5. Sharma, P.D. (2011). Plant Pathology, Rastogi Publication, Meerut, India.

# Course Code: BC204T Core Course IV: Archegoniate

The objective of this course is to expose the students on Bryophyte, Gymnosperms and Fossil Plants

(Credits: Theory-4, Practical-2)

#### **THEORY**

Lectures: 60

Unit 1: Introduction (4 lectures)

Unifying features of archegoniates; Transition to land habit; Alternation of generations.

Unit 2: Bryophytes (6 lectures)

General characteristics; Adaptations to land habit; Classification; Range of thallus organization.

# **Unit 3: Type Studies- Bryophytes**

(12 lectures)

Classification (up to family), morphology, anatomy and reproduction of *Riccia, Marchantia, Pellia, Porella, Anthoceros, Sphagnum ,Funaria and Polytrichum*; Reproduction and evolutionary trends in

*Riccia, Marchantia, Anthoceros* and *Funaria* (developmental stages not included). Ecological and economic importance of bryophytes with special reference to *Sphagnum*.

#### **Unit 4: Type Studies- Pteridophytes**

(14 lectures)

Classification (up to family), morphology, anatomy and reproduction of *Psilotum*, *Selaginella*, *Equisetum* and *Ophioglossium*, *marselia* (Developmental details not to be included). Apogamy, and apospory, heterospory and seed habit, telome theory, stelar evolution; Ecological and economic importance.

#### **Unit 5: Gymnosperms**

(18 lectures)

General characteristics, classification (up to family), morphology, anatomy and reproduction of *Cycas*, *Pinus*, *Ginkgo* and *Gnetum* (Developmental details not to be included); Ecological and economic importance.

# **Unit 6: Fossil plants**

(6 lectures)

Process of fossilization; Early land plants (*Psilophyton* and *Rhynia*), Cycadeoidea, Sphenophyllum

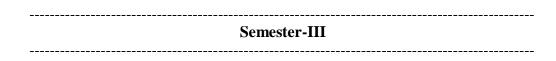
# Course Code: BC204P Core Course IV - Practical: Archegoniate

- 1. *Riccia* Morphology of thallus.
- 2. *Marchantia* Morphology of thallus, whole mount of rhizoids & Scales, vertical section of thallus through Gemma cup, whole mount of Gemmae (all temporary slides), vertical section of Antheridiophore, Archegoniophore, longitudinal section of Sporophyte (all permanent slides).

- 3. *Anthoceros* Morphology of thallus, dissection of sporophyte (to show stomata, spores,pseudoelaters, columella) (temporary slide), vertical section of thallus (permanent slide).
- 4. *Pellia*, *Porella* Permanent slides.
- 5. *Sphagnum* Morphology of plant, whole mount of leaf (permanent slide only).
- 6. *Funaria* Morphology, whole mount of leaf, rhizoids, operculum, peristome, annulus, spores (temporary slides); permanent slides showing antheridial and archegonial heads, longitudinal section of capsule and protonema.
- 7. *Polythricum* Morphology of thallus, dissection of sporophyte
- 8. *Psilotum* Study of specimen, transverse section of synangium (permanent slide).
- 9. *Selaginella* Morphology, whole mount of leaf with ligule, transverse section of stem, whole mount of strobilus, whole mount of microsporophyll and megasporophyll (temporary slides), longitudinal section of strobilus (permanent slide).
- 10. *Equisetum* Morphology, transverse section of internode, longitudinal section of strobilus, transverse section of strobilus, whole mount of sporangiophore, whole mount of spores (wet and dry) (temporary slide), transverse section of rhizome (permanent slide).
- 11. *Cycas* Morphology (coralloid roots, bulbil, leaf), whole mount of microsporophyll, transverse section of coralloid root, transverse section of rachis, vertical section of leaflet, vertical section of microsporophyll, whole mount of spores (temporary slides), longitudinal section of ovule, transverse section of root (permanent slide).
- 12. *Pinus* Morphology (long and dwarf shoots, whole mount of dwarf shoot, male and female cones), transverse section of Needle, transverse section of stem, longitudinal section of / transverse section of male cone, whole mount of microsporophyll, whole mount of Microspores
  - (temporary slides), longitudinal section of female cone, tangential longitudinal section &radial longitudinal sections stem (permanent slide).
- 13. *Ginkgo* Morphology (stem, male & female cones), transverse section of stem, vertical section of ovule (permanent slide)
- 14. *Gnetum* Morphology (stem, male & female cones), transverse section of stem, vertical section of ovule (permanent slide)

#### 15. Botanical excursion.

- 1. Vashistha, P.C., Sinha, A.K., Kumar, A. (2010). Pteridophyta. S. Chand. Delhi, India.
- 2. Bhatnagar, S.P. & Moitra, A. (1996). Gymnosperms. New Age International (P) Ltd Publishers, New Delhi, India.
- 3. Parihar, N.S. (1991). An introduction to Embryophyta: Vol. I. Bryophyta. Central Book Depot. Allahabad.
- 4. Raven, P.H., Johnson, G.B., Losos, J.B., Singer, S.R. (2005). Biology. Tata McGraw Hill, Delhi.
- 5. Vanderpoorten, A. & Goffinet, B. (2009) Introduction to Bryophytes. Cambridge University Press



# Course Code: BC305T Core Course V: Anatomy of Angiosperms

The objective of this course is to expose the students on the structural and anatomical organisations of plant tissues and their development

(Credits: Theory-4, Practical-2)

# THEORY Lectures: 60

# **Unit 1: Introduction and scope of Plant Anatomy**

(4 Lectures)

Importance of plant anatomy in systematics, forensics and pharmacognosy.

# **Unit 2: Structure and Development of Plant Body**

(6 Lectures)

Internal organization of plant body: The three tissue systems, types of cells and tissues. Development of plant body: Polarity, Cyto-differentiation and organogenesis during embryogenic development.

Unit 2: Tissues (12 Lectures)

Classification of tissues; Simple and complex tissues (no phylogeny); cyto-differentiation of tracheary elements and sieve elements; Pits and plasmodesmata; Wall ingrowths and transfer cells, adcrustation and incrustation, Ergastic substances. Hydathodes, cavities, lithocysts and laticifers.

# **Unit 3: Apical meristems**

(15 Lectures)

Evolution of concept of organization of shoot apex (Apical cell theory, Tunica Corpus theory, continuing meristematic residue, cytohistological zonation); Structure of dicot and monocot stem. Origin, development, arrangement and diversity in size and shape of leaves; Structure of dicot and monocot leaf, Kranz anatomy. Organization of root apex (Histogen theory, Korper-Kappe theory); Quiescent centre; Root cap; Structure of dicot and monocot root; Endodermis.

#### **Unit 4: Vascular Cambium and Wood**

(15 Lectures)

Structure, function and seasonal activity of cambium; Secondary growth in root and stem. Axially and radially oriented elements; Types of rays and axial parenchyma; Cyclic aspects and reaction wood; Sapwood and heartwood; Ring and diffuse porous wood; Early and late wood, tyloses; Dendrochronology. Development and composition of periderm, rhytidome and lenticels.

# **Unit 5: Adaptive and Protective Systems**

(8 Lectures)

Epidermal tissue system, cuticle, epicuticular waxes, trichomes(uni-and multicellular, glandular and nonglandular, two examples of each), stomata (classification); adcrustation and incrustation; anatomical adaptations of xerophytes, hydrophytes and epiphytes.

# Course Code: BC305P Core Course V- Practical: Anatomy of Angiosperms

- 1. Study of anatomical details through permanent slides/temporary stain mounts/ macerations/ museum specimens with the help of suitable examples.
- 2. Apical meristem of root, shoot and vascular cambium.
- 3. Distribution and types of parenchyma, collenchyma and sclerenchyma.
- 4. Xylem: Tracheary elements-tracheids, vessel elements; thickenings; perforation plates; xylem fibres.
- 5. Wood: ring porous; diffuse porous; tyloses; heart- and sapwood.
- 6. Phloem: Sieve tubes-sieve plates; companion cells; phloem fibres.
- 7. Epidermal system: cell types, stomata types; trichomes: non-glandular and glandular.
- 8. Root: monocot, dicot, secondary growth.
- 9. Stem: monocot, dicot primary and secondary growth; periderm; lenticels.
- 10. Leaf: isobilateral, dorsiventral, C4 leaves (Kranz anatomy).
- 11. Adaptive Anatomy: xerophytes, hydrophytes, epiphytes.
- 12. Secretory tissues: cavities, lithocysts and laticifers.

- 1. Dickison, W.C. (2000). Integrative Plant Anatomy. Harcourt Academic Press, USA.
- 2. Fahn, A. (1974). Plant Anatomy. Pergmon Press, USA.
- 3. Mauseth, J.D. (1988). Plant Anatomy. The Benjammin/Cummings Publisher, USA.
- 4. Evert, R.F. (2006) Esau's Plant Anatomy: Meristems, Cells, and Tissues of the Plant Body: Their Structure, Function and Development. John Wiley and Sons, Inc.

# Course Code: BC306T Core Course VI: Economic Botany

The objective of this course is to expose the students on various economically important plants and plant products

(Credits: Theory-4, Practical-2)

# **THEORY**

Lectures: 60

# **Unit 1: Origin of Cultivated Plants**

(6 lectures)

Concept of Centres of Origin, their importance with reference to Vavilov's work. Indigenous Knowledge System (IKS). Examples of major plant introductions; Crop domestication and loss of genetic diversity; evolution of new crops/varieties, importance of germplasm diversity.

Unit 2: Cereals (6 lectures)

Wheat and Rice (origin, morphology, processing & uses); Brief account of wheat.

Unit 3: Legumes (6 lectures)

Origin, morphology and uses of Chick pea, Pigeon pea and fodder legumes. Importance to man and ecosystem.

#### **Unit 4: Sources of sugars and starches**

(4 lectures)

Morphology and processing of sugarcane, products and by-products of sugarcane industry. Potato – morphology, propagation & uses.

Unit 5: Spices (6 lectures)

Listing of important spices, their family and part used. Economic importance with special reference to fennel, saffron, clove, cinnamommum, cardamom and black pepper

Unit 6: Beverages (4 lectures)

Tea, Coffee (morphology, processing & uses)

# **Unit 7: Sources of oils and fats**

(8 lectures)

General description, classification, extraction, their uses and health implications groundnut, coconut, linseed, soybean, mustard and coconut (Botanical name, family & uses). Essential Oils: General account, extraction methods, comparison with fatty oils & their uses.

Unit 8: Natural Rubber (3 lectures)

Para-rubber: tapping, processing and uses.

# **Unit 9: Drug-yielding plants**

(8 lectures)

Therapeutic and habit-forming drugs with special reference to Cinchona, Rawolfia, Andrographis, Aloe vera and Phyllanthus (Morphology, processing, uses and health hazards).

# **Unit 10: Timber plants**

(3 Lectures)

General account with special reference to teak, sal, pine & sisu.

Unit 11: Fibers (3 lectures)

Classification based on the origin of fibers; Cotton, Coir and Jute (morphology, extraction and uses).

# **Unit 12: Aromatics and Petrocrops**

(4 lectures)

General account with special reference to *Aquilaria*, *Cymbopogon*, *Vetiveria*, *Pogostemon*, *Jatropha* and *Ricinus*.

# Course Code: BC306P Core Course VI - Practical: Economic Botany

- 1. **Cereals**: Wheat (habit sketch, L. S/T.S. grain, starch grains, micro-chemical tests)Rice (habit sketch, study of paddy and grain, starch grains, micro-chemical tests).
- 2. **Legumes**: Soybean, Groundnut, (habit, fruit, seed structure, micro-chemical tests).
- 3. **Sources of sugars and starches**: Sugarcane ( habit sketch; cane juice- micro-chemical tests), Potato(habit sketch, tuber morphology, T.S. tuber to show localization of starch grains, w.m. starch grains, micro-chemical tests).
- 4. **Spices:** Black pepper, Fennel and Clove (habit and sections).
- 5. **Beverages**: Tea (plant specimen, tea leaves), Coffee (plant specimen, beans).
- 6. **Sources of oils and fats**: Coconut- T.S. nut, Mustard–plant specimen, seeds; tests for fats in crushed seeds.
- 7. **Essential oil-yielding plants**: Habit sketch of *Rosa*, *Vetiveria*, *Aquilaria* and *Pogostemon* (specimens/photographs).
- 8. **Rubber**: specimen, photograph/model of tapping, samples of rubber products.
- 9. **Drug-yielding plants**: Specimens of *Digitalis*, *Papaver* and *Cannabis*.
- 10. **Tobacco**: specimen and products of Tobacco.
- **11. Woods:** *Tectona, Pinus*: Specimen, Section of young stem.
- 12. **Fiber-yielding plants**: Cotton (specimen, whole mount of seed to show lint and fuzz; whole mount of fiber and test for cellulose), Jute (specimen, transverse section of stem, test for lignin on transverse section of stem and fiber).

- 1. Kochhar, S.L. (2012). Economic Botany in Tropics, MacMillan & Co. New Delhi, India.
- 2. Wickens, G.E. (2001). Economic Botany: Principles & Practices. Kluwer Academic Publishers, The Netherlands.
- 3. Chrispeels, M.J. and Sadava, D.E. 1994 Plants, Genes and Agriculture. Jones & Bartlett Publishers.

# Course Code: BC307T Core Course VII: Genetics

The objective of this course is to impart knowledge of the principles of heredity and different mechanisms of inheritance

(Credits: Theory-4, Practical-2)

# THEORY Lectures: 60

# **Unit 1: Mendelian genetics and its extension**

(16 lectures)

Mendelism: History; Principles of inheritance; Chromosome theory of inheritance; Autosomes and sex chromosomes, euchromatin & herterochomatin; Probability and pedigree analysis; Incomplete dominance and codominance; Multiple alleles, Lethal alleles, Epistasis, Pleiotropy, Recessive and Dominant traits, Penetrance and Expressivity, Numericals; Polygenic inheritance.

#### **Unit 2: Extrachromosomal Inheritance**

(6 lectures)

Chloroplast mutation: Variegation in Four o'clock plant; Mitochondrial mutations in yeast; Maternal effects-shell coiling in snail; Infective heredity- Kappa particles in *Paramecium*.

## Unit 3: Linkage, crossing over and chromosome mapping

(12 lectures)

Linkage and crossing over-Cytological basis of crossing over; Recombination frequency, two factor and three factor crosses; Interference and coincidence; Numericals based on gene mapping; Sex Linked, sex-limited and sex-influence traits

#### Unit 4: Variation in chromosome number and structure

(8 lectures)

Deletion, Duplication, Inversion, Translocation, Position effect, Euploidy and Aneuploidy, hereditary abnormalities in human due to anuneuploidy

# Unit 5: Fine structure of gene

(6 lectures)

Classical vs molecular concepts of gene; Cis-Trans complementation test for functional allelism; Structure of Phage T4, rII Locus.

#### **Unit 6: Gene mutations**

(6 lectures)

Types of mutations; Molecular basis of Mutations; Mutagens – physical and chemical (Base analogs, deaminating, alkylating and intercalating agents); Detection of mutations: ClB method.Role of Transposons in mutation.DNA repair mechanisms.

#### **Unit 7. Population and Evolutionary Genetics**

(6 lectures)

Allele frequencies, Genotype frequencies, Hardy-Weinberg Law, role of natural selection, mutation, genetic drift. Genetic variation and Speciation.

# Course Code: BC307P Core Course VII - Practical: Genetics

- 1. Meiosis through temporary squash preparation.
- 2. Mendel's laws through seed ratios. Laboratory exercises in probability and chi-square.
- 3. Chromosome mapping using point test cross data.
- 4. Pedigree analysis for dominant and recessive autosomal and sex linked traits.
- 5. Incomplete dominance and gene interaction through seed ratios (9:7, 9:6:1, 13:3, 15:1, 12:3:1, 9:3:4).
- 6. Blood Typing: ABO groups & Rh factor.
- 7. Study of aneuploidy: Down's, Klinefelter's and Turner's syndromes.
- 8. Photographs/Permanent Slides showing Translocation Ring, Laggards and Inversion Bridge.
- 9. Study of human genetic traits: Sickle cell anemia, Xeroderma Pigmentosum, Albinism, red-green Colour blindness, Widow's peak, Rolling of tongue, Hitchhiker's thumb and Attached ear lobe.

- 1. Gardner, E.J., Simmons, M.J., Snustad, D.P. (1991). Principles of Genetics, John Wiley & sons, India. 8 edition.
- 2. Snustad, D.P. and Simmons, M.J. (2010). Principles of Genetics, John Wiley & Sons Inc., India. 5 edition.
- 3. Klug, W.S., Cummings, M.R., Spencer, C.A. (2009). Concepts of Genetics. Benjamin Cummings, U.S.A. 9 edition.
- 4. Griffiths, A.J.F., Wessler, S.R., Carroll, S.B., Doebley, J. (2010). Introduction to Genetic Analysis. W. H. Freeman and Co., U.S.A. 10 edition.



# Course Code: BC408T Core Course VIII: Molecular Biology

The objective of this course is to expose the students to Biological Macromolecules and various processes involved with these macromolecules

THEORY (Credit :4) Lectures: 60

# **Unit 1: Nucleic acids: Carriers of genetic information**

(4 lectures)

Historical perspective; DNA as the carrier of genetic information (Griffith's, Hershey & Chase, Avery, McLeod & McCarty

#### Unit 2. The Structures of DNA and RNA / Genetic Material

(10 lectures)

DNA Structure: Miescher to Watson and Crick-historic perspective, DNA structure, Salient features of double helix, Types of DNA (DNA, RNA), Types of genetic material, denaturation and renaturation,; Organization of DNA- Prokaryotes, Viruses, Eukaryotes.RNA Structure Organelle DNA -- mitochondria and chloroplast DNA.

# **Unit 2:The replication of DNA**

(10 lectures)

Chemistry of DNA synthesis (Kornberg's discovery); General principles – bidirectional, semiconservative and semi discontinuous replication, RNA priming; Various models of DNA replication, including rolling circle,  $\theta$  (theta) mode of replication, replication of linear ds-DNA.

# Unit 3: Central dogma and genetic code

(2 lectures)

Key experiments establishing-The Central Dogma (Adaptor hypothesis and discovery of mRNA template), Genetic code; experimental proof of triplet codon (deciphering & salient features)

# **Unit 4: Transcription**

(18 lectures)

Transcription in prokaryotes and eukaryotes. Principles of transcriptional regulation; Prokaryotes: lac operon in *E.coli*. Eukaryotes: transcription factors, Gene silencing.

# **Unit 5: Processing and modification of RNA**

(8 lectures)

Split genes-concept of introns and exons, removal of introns, spliceosome machinery, splicing pathways, group I and group II intron splicing, eukaryotic mRNA processing(5' cap, 3' polyA tail); Ribozymes; RNA editing; mRNA transport.

Unit 6: Translation (8 lectures)

Ribosome structure and assembly, mRNA; Charging of tRNA, aminoacyl tRNA synthetases; Various steps in protein synthesis, proteins involved in initiation, elongation and termination of polypeptides; Fidelity of translation; Inhibitors of protein synthesis; Post-translational modifications of proteins.

# Course Code: BC408P Core Course VIII - Practical: Molecular Biology

- 1. Preparation of LB medium and raising *E.Coli*.
- 2. Isolation of genomic DNA
- 3. DNA estimation by diphenylamine reagent/UV Spectrophotometry.
- 4. Study of DNA replication mechanisms through photographs (Rolling circle, Theta replication and semi-discontinuous replication).
- 5. Study of structures of prokaryotic RNA polymerase and eukaryotic RNA polymerase II through photographs.
- 6. Photographs establishing nucleic acid as genetic material (Messelson and Stahl's, Avery et al, Griffith's, Hershey & Chase's and Fraenkel & Conrat's experiments)
- 7. Study of the following through photographs: Assembly of Spliceosome machinery; Splicing mechanism in group I & group II introns; Ribozyme and Alternative splicing.

- 1. Watson J.D., Baker, T.A., Bell, S.P., Gann, A., Levine, M., Losick, R. (2007). Molecular Biology of the Gene, Pearson Benjamin Cummings, CSHL Press, New York, U.S.A. 6 edition.
- 2. Snustad, D.P. and Simmons, M.J. (2010). Principles of Genetics. John Wiley and Sons Inc., U.S.A. 5 edition.
- 3. Klug, W.S., Cummings, M.R., Spencer, C.A. (2009). Concepts of Genetics. Benjamin Cummings. U.S.A. 9 edition.
- 4. Russell, P. J. (2010). i-Genetics- A Molecular Approach. Benjamin Cummings, U.S.A. 3 rd edition.
- Griffiths, A.J.F., Wessler, S.R., Carroll, S.B., Doebley, J. (2010). Introduction to Genetic Analysis. W. H. Freeman and Co., U.S.A. 10 edition.

# Course Code: BC409T Core Course IX: Plant Ecology and Phytogeography

The objective of this course is to expose the students to interaction of plant with its surroundings and also the geographic distribution of different plants

(Credits: Theory-4, Practical-2)

# THEORY Lectures: 60

Unit 1: Introduction (4 lectures)

Basic concepts; Levels of organization. Inter-relationships between the living world and the environment, the components and dynamism, homeostasis.

(15 lectures)

Unit 2: Soil: Importance, Origin, Formation, Composition, Physical, Chemical and Biological components, Soil profile, Role of climate in soil development; Water: Importance, States of water in the environment, Atmospheric moisture, Precipitation types (rain, fog, snow, hail, dew); Hydrological Cycle, Water in soil, Water table. Light, temperature, wind and fire Variations, adaptations of plants to their variation.

# **Unit 3: Biotic interactions:**

(5 lectures)

Trophic organization, basic source of energy, autotrophy, heterotrophy; symbiosis, commensalism, parasitism;

# **Unit 4: Population ecology:**

(6 lectures)

Characteristics and Dynamics . Ecological Speciation

# **Unit 5: Plant communities**

(6 lectures)

Concept of ecological amplitude; habitat and niche; Characters: analytical and synthetic; Ecotone and edge effect; Dynamics: succession – processes, types; climax concepts.

# **OUnit 6: Ecosystems: Structure and Function**

(12 lectures)

Ecological pyramids. Principles and models of energy flow; Production and productivity; Ecological Biogeochemical cycles; Cycling of Carbon, Nitrogen and Phosphorus.

# **Unit 7: Phytogeography**

(12 lectures)

Principles; static and dynamic phytogeography, Continental drift; Theory of tolerance; Endemism; Brief description of major terrestrial biomes (one each from tropical, temperate & tundra); Phytogeographical regions of India; Local Vegetation.

# Course Code: BC409P Core Course IX - Practical: Plant Ecology and Phytogeography

- 1. Study of instruments used to measure microclimatic variables: Soil thermometer, maximum and minimum thermometer, anemometer, psychrometer/hygrometer, rain gauge and lux meter.
- 2. Determination of pH of various soil and water samples (pH meter, universal indicator/Lovibond comparator and pH paper)
- 3. Analysis for carbonates, chlorides, nitrates, sulphates, organic matter and base deficiency from two soil samples by rapid field tests.
- 4. Determination of organic matter of different soil samples by Walkley & Black rapid titration method.
- 5. Comparison of bulk density, porosity and rate of infiltration of water in soils of three habitats.
- 6. Determination of dissolved oxygen of water samples from polluted and unpolluted sources.
- 7. (a). Study of morphological adaptations of hydrophytes and xerophytes (four each).
  - (b). Study of biotic interactions of the following: Stem parasite (*Cuscuta*), Root parasite (*Orobanche*) Epiphytes, Predation (Insectivorous plants).
- 8. Determination of minimal quadrat size for the study of herbaceous vegetation in the college campus, by species area curve method (species to be listed).
- 9. Quantitative analysis of herbaceous vegetation in the college campus for frequency and comparison with Raunkiaer's frequency distribution law.
- 10. Quantitative analysis of herbaceous vegetation for density and abundance in the college campus.
- 11. Field visit to familiarise students with ecology of different sites.

- 1. Odum, E.P. (2005). Fundamentals of ecology. Cengage Learning India Pvt. Ltd., New Delhi. 5 edition.
- 2. Singh, J.S., Singh, S.P., Gupta, S. (2006). Ecology Environment and Resource Conservation. Anamaya Publications, New Delhi, India.
- 3. Sharma, P.D. (2010). Ecology and Environment. Rastogi Publications, Meerut, India. 8<sup>th</sup> edition.
- 4. Wilkinson, D.M. (2007). Fundamental Processes in Ecology: An Earth Systems Approach. Oxford University Press. U.S.A.
- 5. Kormondy, E.J. (1996). Concepts of ecology. PHI Learning Pvt. Ltd., Delhi, India. 4<sup>th</sup> edition.

# Course Code: BC410T Core Course X: Plant Systematics

The objective of this course is to expose the students to identification, classification and nomenclature of higher plants

(Credits: Theory-4, Practical-2)

# THEORY Lectures: 60

# **Unit 1: Significance of Plant systematics**

(8 lectures)

Introduction to systematics; Kingdom concept, Plant identification, Classification, Nomenclature. Evidences from palynology, cytology, phytochemistry and molecular data. Field inventory; Functions of Herbarium; Important herbaria and botanical gardens of the world and India; Virtual herbarium; E-flora; Documentation: Flora, Monographs, Journals; Keys:Single access and Multi-access.

# **Unit 2: Taxonomic hierarchy**

(6 lectures)

Concept of taxa (family, genus, species); Categories and taxonomic hierarchy; Species concept (taxonomic, biological, evolutionary).

## **Unit 3: Morphology and Botanical nomenclature**

(10 lectures)

Angiosperm morphology, Principles and rules (ICN= International Code of Nomenclature of Algae, fungi & Plants); Ranks and names; Typification, author citation, valid publication, rejection of names, principle of priority and its limitations; Names of hybrids.

# **Unit 4: Systems of classification**

(10 lectures)

History of Plant Taxonomy: Linnaeus, Adanson, de Candolle, Bessey, Hutchinson, Takhtajan and Cronquist; Classification systems of Bentham and Hooker (upto series) and Engler and Prantl (upto series); Brief reference of Angiosperm Phylogeny Group classification.

#### **Unit 5: Biometrics, numerical taxonomy and cladistics**

(6 lectures)

Characters; Variations; OTUs, character weighting and coding; Cluster analysis; Phenograms, cladograms (definitions and differences).

# **Unit 6: Phylogeny of Angiosperms**

(10 lectures)

Terms and concepts (primitive and advanced, homology and analogy, parallelism and convergence, monophyly, Paraphyly, polyphyly and clades). Origin and evolution of life (mechanism and therories), Origin and evolution of angiosperms; Co-evolution of angiosperms and animals; Methods of illustrating evolutionary relationship (phylogenetic tree, cladogram).

# **Unit 7: Major families of Angiosperms**

(10 lectures)

Study of morphological characters of some major families of Angiosperms: Magnoliaceae, Brassicaceae, Malvaceae, Fabaceae, Cucurbitaceae, Apiaceae, Asteraceae, Lamiaceae, Euphorbiaceae, Orchidaceae, Zingiberaceae, Arecaceae, Poaceae

# Course Code: BC410P Core Course X - Practical: Plant Systematics

#### **Practical**

- 1. Study of vegetative and floral characters of the following families (Description, V.S. flower, section of ovary, floral diagram/s, floral formula/e and systematic position according to Bentham & Hooker's system of classification):
  - Locally available plants of the following families-Magnoliaceae, Brassicaceae, Apiaceae, Asteraceae, Solanaceae, Lamiaceae,

Euphorbiaceae, Zingiberaceae, Orchidaceae, Poaceae

- 2. Field visit (local) Subject to grant of funds from the university.
- 3. Mounting of a properly dried and pressed specimen of any wild plant with herbarium label (to be submitted in the record book).

- 1. Singh, (2012). *Plant Systematics:* Theory and Practice Oxford & IBH Pvt. Ltd., New Delhi. 3 edition.
- 2. Jeffrey, C. (1982). An Introduction to *Plant Taxonomy*. Cambridge University Press, Cambridge.
- 3. Judd, W.S., Campbell, C.S., Kellogg, E.A., Stevens, P.F. (2002). Plant Systematics-A Phylogenetic Approach. Sinauer Associates Inc., U.S.A. 2 edition.
- 4. Maheshwari, J.K. (1963). Flora of Delhi. CSIR, New Delhi.
- 5. Radford, A.E. (1986). Fundamentals of *Plant Systematics*. Harper and Row, New York.

Semester-V	

# Course Code: BC511T Core Course XI: Reproductive Biology of Angiosperms

The objective of this course is to expose the students to the process and mechanisms of plant reproduction

(Credits: Theory-4, Practical-2)

# THEORY

Lectures: 60

Unit 1: Introduction (4 lectures)

History (contributions of G.B. Amici, W. Hofmeister, E. Strasburger, S.G. Nawaschin, P. Maheshwari, B.M. Johri, W.A. Jensen, J. Heslop-Harrison) and scope.

# **Unit 2: Reproductive development**

(6 lectures)

Induction of flowering; flower as a modified determinate shoot.

## **Unit 3: Anther and pollen biology**

(10 lectures)

Anther wall: structure and functions, microsporogenesis, callose deposition and its significance. Microgametogenesis; pollen wall structure, MGU (male germ unit) structure, NPC system; palynology and scope (a brief account); pollen wall proteins; pollen viability, storage and germination.

Unit 4: Ovule (10 lectures)

Structure; types; special structures—endothelium, obturator, aril, caruncle and hypostase; female gametophyte—megasporogenesis (monosporic, bisporic and tetrasporic) and megagametogenesis (details of *Polygonum* type).

#### **Unit 4: Pollination and fertilization**

(6 lectures)

Pollination types and significance; adaptations; structure of stigma and style; path of pollen tube in pistil; double fertilization.

#### **Unit 5: Self incompatibility**

(10 lectures)

Basic concepts (interspecific, intraspecific, homomorphic, heteromorphic, GSI and SSI); Methods to overcome self- incompatibility: mixed pollination, bud pollination, stub pollination.

# Unit 6: Embryo, Endosperm and Seed

(10 lectures)

Structure and types; general pattern of development of dicot and monocot embryo and endosperm; suspensor: structure and functions; embryo-endosperm relationship; nutrition of embryo; unusual features; embryo development in *Paeonia*. seed structure, importance and dispersal mechanisms

**Units 7: Polyembryony, apomixes and parthenocarpy** 

(6 lectures)

Introduction; classification; causes and applications.

#### **Course Code: BC511P**

# **Core Course XI - Practical: Reproductive Biology of Angiosperms**

- 1. Anther: Wall and its ontogeny; Tapetum (amoeboid and glandular); MMC, spore tetrads, uninucleate, bicelled and dehisced anther stages through slides/micrographs, male germ unit (MGU) through photographs and schematic representation.
- 3. Pollen grains: Fresh and acetolyzed showing ornamentation and aperture, psuedomonads, polyads, pollinia (slides/photographs,fresh material), ultrastructure of pollen wall(micrograph); Pollen viability: Tetrazolium test.germination: Calculation of percentage germination in different media using hanging drop method.
- 4. Ovule: Types-anatropous, orthotropous, amphitropous/campylotropous, circinotropous, unitegmic, bitegmic; Tenuinucellate and crassinucellate; Special structures: Endothelium, obturator, hypostase, caruncle and aril (permanent slides/specimens/photographs).
- 5. Female gametophyte through permanent slides/ photographs: Types, ultrastructure of mature egg apparatus.
- 6. Intra-ovarian pollination; Test tube pollination through photographs.
- 7. Endosperm: Dissections of developing seeds for endosperm with free-nuclear haustoria.
- 8. Embryogenesis: Study of development of dicot embryo through permanent slides; dissection of developing seeds for embryos at various developmental stages; Study of suspensor through electron micrographs.

- 1. Bhojwani, S.S. and Bhatnagar, S.P. (2011). The Embryology of Angiosperms, Vikas Publishing House. Delhi. 5 edition.
- 2. Shivanna, K.R. (2003). Pollen Biology and Biotechnology. Oxford and IBH Publishing Co. Pvt. Ltd. Delhi.
- 3. Raghavan, V. (2000). Developmental Biology of Flowering plants, Springer, Netherlands.
- 4. Johri, B.M. 1 (1984). Embryology of Angiosperms, Springer-Verlag, Netherlands.

# Course Code: BC512T Core Course XII: Plant Physiology

The objective of this course is to expose the students to different physiological processes in plant life

(Credits: Theory-4, Practical-2)

# THEORY Lectures: 60

#### **Unit 1: Plant-water relations**

(10 lectures)

Water Potential and its components, water absorption by roots, aquaporins, pathway of water movement, symplast, apoplast, transmembrane pathways, root pressure, guttation. Ascent of sap— cohesion-tension theory. Transpiration and factors affecting transpiration, antitranspirants, mechanism of stomatal movement.

#### **Unit 2: Mineral nutrition**

(8 lectures)

Essential and beneficial elements, macro and micronutrients, methods of study and use of nutrient solutions, criteria for essentiality, mineral deficiency symptoms, roles of essential elements, siderophor

# **Unit 3: Nutrient Uptake**

(8 lectures)

Soil as a nutrient reservoir, transport of ions across cell membrane, passive absorption, electrochemical gradient, facilitated diffusion, active absorption, role of ATP, carrier systems, proton ATPase pump and ion flux, uniport, co-transport, symport, antiport.

# **Unit 4: Translocation in the phloem**

(8 lectures)

Experimental evidence in support of phloem as the site of sugar translocation. Pressure–Flow Model; Phloem loading and unloading; Source–sink relationship.

# **Unit 5: Plant growth regulators** lectures)

(14

Discovery, chemical nature (basic structure), bioassay and physiological roles of Auxin, Gibberellins, Cytokinin, Abscisic acid, Ethylene, Concept of plant movement: tropicand nastic

Unit 6: Physiology of flowering (6 lectures) Photoperiodism, flowering stimulus, florigen concept, vernalization, seed dormancy.

## Unit 7: Phytochrome, crytochromes and phototropins

(6 lectures)

Discovery, chemical nature, role in photomorphogenesis, low energy responses (LER) and high irradiance responses (HIR), mode of action.

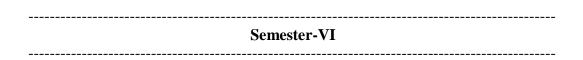
# Course Code: BC512P Core Course XII – Practical: Plant Physiology

- 1. Determination of osmotic potential of plant cell sap by plasmolytic method.
- 2. Determination of water potential of given tissue (potato tuber) by weight method.
- 3. Study of the effect of wind velocity and light on the rate of transpiration in excised twig/leaf.
- 4. Calculation of stomatal index and stomatal frequency from the two surfaces of leaves of a mesophyte and xerophyte.
- 5. To calculate the area of an open stoma and percentage of leaf area open through stomata in a mesophyte and xerophyte (both surfaces).
- 6. To study the phenomenon of seed germination (effect of light).
- 7. To study the effect of different concentrations of IAA on *Avena* coleoptile elongation (IAA Bioassay).
- 8. To study the induction of amylase activity in germinating barley grains.

# **Demonstration experiments**

- 1. To demonstrate suction due to transpiration.
- 2. Fruit ripening/Rooting from cuttings (Demonstration).
- 3. Bolting experiment/Avena coleptile bioassay (demonstration).

- 1. Hopkins, W.G. and Huner, A. (2008). Introduction to Plant Physiology. John Wiley and Sons. U.S.A. 4 edition.
- 2. Taiz, L., Zeiger, E., Møller, I.M. and Murphy, A (2015). Plant Physiology and Development. Sinauer Associates Inc. USA. 6 edition.
- 3. Bajracharya D. (1999). Experiments in Plant Physiology-A Laboratory Manual. Narosa Publishing House, New Delhi.



# Course Code: BC613T Core Course XIII: Plant Metabolism

The objective of this course is to expose the students to various metabolic processes involved with plant life

(Credits: Theory-4, Practical-2)

# **THEORY**

Lectures: 60

## **Unit 1: Concept of metabolism**

(6 lectures)

Introduction, anabolic and catabolic pathways, regulation of metabolism, role of regulatory enzymes (allosteric ,covalent modulation and Isozymes).

#### **Unit 2: Carbon assimilation**

(14 lectures)

Historical background, photosynthetic pigments, role of photosynthetic pigments (chlorophylls and accessory pigments), antenna molecules and reaction centres, photochemical reactions, photosynthetic electron transport, PSI, PSII, Q cycle, CO<sub>2</sub> reduction, photorespiration, C<sub>4</sub>pathways; Crassulacean acid metabolism; Factors affecting CO<sub>2</sub> reduction.

## **Unit 3: Carbohydrate metabolism**

(2 lectures)

Synthesis and catabolism of sucrose and starch.

## **Unit 4: Carbon Oxidation**

(10 lectures)

Glycolysis, fate of pyruvate, regulation of glycolysis, oxidative pentose phosphate pathway, oxidative decarboxylation of pyruvate, regulation of PDH, NADH shuttle; TCA cycle, amphibolic role, anaplerotic reactions, regulation of the cycle, mitochondrial electron transport, oxidative phosphorylation, cyanide-resistant respiration, factors affecting respiration.

## **Unit 5: ATP-Synthesis**

(8 lectures)

Mechanism of ATP synthesis, substrate level phosphorylation, chemiosmotic mechanism (oxidative and photophosphorylation), ATP synthase, Boyers conformational model, Racker's experiment, Jagendorf's experiment; role of uncouplers.

# Unit 6: Lipid metabolism

(8 lectures)

Synthesis and breakdown of triglycerides,  $\beta$ -oxidation, glyoxylate cycle, gluconeogenesis and its role in mobilisation of lipids during seed germination,  $\alpha$  oxidation.

#### **Unit 7: Nitrogen metabolism**

(8 lectures)

Nitrate assimilation, biological nitrogen fixation (examples of legumes and non-legumes); Physiology and biochemistry of nitrogen fixation; Ammonia assimilation and transamination.

# **Unit 8: Mechanisms of signal transduction**

(4 lectures)

Receptor-ligand interactions; Second messenger concept, Calcium calmodulin, MAP kinase cascade.

# Course Code: BC613P Core Course XIII - Practical: Plant Metabolism

- 1. Chemical separation of photosynthetic pigments.
- 2. Experimental demonstration of Hill's reaction.
- 3. To study the effect of light intensity on the rate of photosynthesis.
- 4. Effect of carbon dioxide on the rate of photosynthesis.
- 5. To compare the rate of respiration in different parts of a plant.
- 6. To demonstrate activity of Nitrate reductase in germinating leaves of different plant sources.
- 7. To study the activity of lipases in germinating oilseeds and demonstrate mobilization of lipids during germination.
- 8. Demonstration of fluorescence by isolated chlorophyll pigments.
- 9. Demonstration of absorption spectrum of photosynthetic pigments.

- Hopkins, W.G. and Huner, A. (2008). Introduction to Plant Physiology. John Wiley and Sons. U.S.A. 4 edition.
- 2. Taiz, L., Zeiger, E., Møller, I.M. and Murphy, A (2015). Plant Physiology and Development. Sinauer Associates Inc. USA. 6 edition.
- 3. Harborne, J.B. (1973). Phytochemical Methods. John Wiley & Sons. New York.

# Course Code: BC614T Core Course XIV: Plant Biotechnology

The objective of this course is to expose the students to application of modern tools and techniques in Biology

(Credits: Theory-4, Practical-2)

# **THEORY**

Lectures: 60

# **Unit 1: Plant Tissue Culture lectures**)

**(16** 

Historical perspective; Composition of media; Nutrient and hormone requirements (role of vitamins and hormones); Totipotency; Organogenesis; Embryogenesis (somatic and zygotic); Protoplast isolation, culture and fusion; Tissue culture applications (micropropagation, androgenesis, virus elimination, secondary metabolite production, haploids, triploids and hybrids; Cryopreservation; Germplasm Conservation).

# **Unit 2: Recombinant DNA technology**

(12

lectures)

Restriction Endonucleases (History, Types I-IV, biological role and application); Restriction Mapping (Linear and Circular); Cloning Vectors: Prokaryotic (pUC 18 and pUC19, pBR322, Ti plasmid, BAC); Lambda phage, M13 phagemid, Cosmid, Shuttle vector; Eukaryotic Vectors (YAC).

# **Unit 3: Gene Cloning**

(10

lectures)

Recombinant DNA, Bacterial Transformation and selection of recombinant clones, PCR-mediated gene cloning; Gene Construct; construction of genomic and cDNA libraries, screening DNA libraries to obtain gene of interest by genetic selection; complementation, colony hybridization.

## **Unit 4: Methods of gene transfer**

(8 lectures)

Agrobacterium-mediated, Direct gene transfer by Electroporation, Microinjection, Microprojectile bombardment; Selection of transgenics— selectable marker and reporter genes (Luciferase, GUS, GFP).

# **Unit 5: Applications of Biotechnology lectures**)

(14

Pest resistant (Bt-cotton); herbicide resistant plants (RoundUp Ready soybean); Transgenic crops with improved quality traits (Flavr Savr tomato, Golden rice); Improved horticultural varieties (Moondust carnations); Role of transgenics in bioremediation (Superbug); edible vaccines; Industrial enzymes (Aspergillase, Protease, Lipase); Gentically Engineered Products—Human Growth Hormone; Humulin; Biosafety concerns.

# Course Code: BC614P Core Course XIV - Practical: Plant Biotechnology

- 1. (a) Preparation of MS medium.
- (b) Demonstration of *in vitro* sterilization and inoculation methods using leaf and nodal explants of tobacco, *Datura*, *Brassica* etc.
- 2. Study of anther, embryo and endosperm culture, micropropagation, somatic embryogenesis & artificial seeds through photographs.
- 3. Isolation of protoplasts.
- 4. Construction of restriction map of circular and linear DNA from the data provided.
- 5. Study of methods of gene transfer through photographs: *Agrobacterium*-mediated, direct gene transfer by electroporation, microinjection, microprojectile bombardment.
- 6. Study of steps of genetic engineering for production of Bt cotton, Golden rice, Flavr Savr tomato through photographs.
- 7. Isolation of plasmid DNA.
- 8. Restriction digestion and gel electrophoresis of plasmid DNA.

- 1. Bhojwani, S.S. and Razdan, M.K., (1996). Plant Tissue Culture: Theory and Practice. Elsevier Science Amsterdam. The Netherlands.
- 2. Glick, B.R., Pasternak, J.J. (2003). Molecular Biotechnology- Principles and Applications of recombinant DNA. ASM Press, Washington.
- 3. Bhojwani, S.S. and Bhatnagar, S.P. (2011). The Embryology of Angiosperms. Vikas Publication House Pvt. Ltd., New Delhi. 5 edition.
- 4. Snustad, D.P. and Simmons, M.J. (2010). Principles of Genetics. John Wiley and Sons, U.K. 5 edition.
- 5. Stewart, C.N. Jr. (2008). Plant Biotechnology & Genetics: Principles, Techniques and Applications. John Wiley & Sons Inc. U.S.A.

CBCS Undergraduate Programme, 2018: Botany Honours (Last updated: 08-04-2019)

# Discipline Specific Elective Courses (DSE)

# **Course Code: BD501T**

# **DSE Course – I: Analytical Techniques in Plant Sciences**

The objective of this course is to expose the students to different techniques which can be used to study different Biological processes

(Credits: Theory-4, Practical-2)

# THEORY Lectures: 60

# **Unit 1: Imaging and related techniques** lectures)

Principles of microscopy; Light microscopy; Fluorescence microscopy; Confocal microscopy; Use of fluorochromes: (a) Flow cytometry (FACS); (b) Applications of fluorescence microscopy: Chromosome banding, FISH, chromosome painting; Transmission and Scanning electron microscopy – sample preparation for electron microscopy, cryofixation, negative staining, shadow casting, freeze fracture, freeze etching.

#### **Unit 2: Cell fractionation**

(8 lectures)

Centrifugation: Differential and density gradient centrifugation, sucrose density gradient, CsCl<sub>2</sub>gradient, analytical centrifugation, ultracentrifugation, marker enzymes.

# **Unit 3: Radioisotopes**

(4 lectures)

Use in biological research, auto-radiography, pulse chase experiment.

# **Unit 4: Spectrophotometry**

(4 lectures)

Principle and its application in biological research.

#### Unit 5: Chromatography (8 lectures)

Principle; Paper chromatography; Column chromatography, TLC, GLC, HPLC, Ion-exchange chromatography; Molecular sieve chromatography; Affinity chromatography.

# **Unit 6: Characterization of proteins and nucleic acids**

(6 lectures)

Mass spectrometry; X-ray diffraction; X-ray crystallography; Characterization of proteins and nucleic acids; Electrophoresis: AGE, PAGE, SDS-PAGE

#### **Unit 7:Biostatistics**

(15

lectures)

Statistics, data, population, samples, parameters; Representation of Data: Tabular, Graphical; Measures of central tendency: Arithmetic mean, mode, median; Measures of dispersion:

Range, mean deviation, variation, standard deviation; Chi-square test for goodness of fit.

# **Course Code: BD501P** DSE Course – I - Practical: Analytical Techniques in Plant Sciences

#### **Practical**

- 1. Study of Blotting techniques: Southern, Northern and Western, DNA fingerprinting, DNA sequencing, PCR through photographs.
- 2. Demonstration of ELISA.
- 3. To separate nitrogenous bases by paper chromatography.
- 4. To separate sugars by thin layer chromatography.
- 5. Isolation of chloroplasts by differential centrifugation.
- 6. To separate chloroplast pigments by column chromatography.
- 7. To estimate protein concentration through Lowry's methods.
- 8. To separate proteins using PAGE.
- 9. To separation DNA (marker) using AGE.
- 10. Study of different microscopic techniques using photographs/micrographs (freeze fracture, freeze etching, negative staining, positive staining, fluorescence and FISH).
- 11. Preparation of permanent slides (double staining).

- 1. Plummer, D.T. (1996). An Introduction to Practical Biochemistry. Tata McGraw-Hill Publishing Co. Ltd. New Delhi. 3 edition.
- 2. Ruzin, S.E. (1999). Plant Microtechnique and Microscopy, Oxford University Press, New York. U.S.A.
- 3. Ausubel, F., Brent, R., Kingston, R. E., Moore, D.D., Seidman, J.G., Smith, J.A., Struhl, K. (1995). Short Protocols in Molecular Biology. John Wiley & Sons. 3 rd edition.

  4. Zar, J.H. (2012). Biostatistical Analysis. Pearson Publication. U.S.A. 4 edition.

# Course Code: BD502T DSE Course – II: Bioinformatics

The objective of this course is to expose the students to the application of computation tools in solving Biological problems

(Credits: Theory-4, Practical-2)

# **THEORY**

Lectures: 60

#### **Unit 1. Introduction to Bioinformatics**

(5 Lectures)

Introduction, Branches of Bioinformatics, Aim, Scope and Research areas of Bioinformatics.

#### **Unit 2. Databases in Bioinformatics**

(5 Lectures)

Introduction to Biological Databases, Classification format of Biological Databases, Biological Database Retrieval System.

# **Unit 3. Biological Sequence Databases**

(25 Lectures)

National Center for Biotechnology Information (NCBI): Tools and Databases of NCBI, Database Retrieval Tool, Sequence Submission to NCBI, Basic Local Alignment Search Tool (BLAST), Nucleotide Database, Protein Database, Gene Expression Database.

EMBL Nucleotide Sequence Database (ENA): Introduction, Sequence Retrieval, Sequence Submission to EMBL, Sequence analysis tools.

DNA Data Bank of Japan (DDBJ): Introduction, Resources at DDBJ, Data Submission at DDBJ.

Protein Information Resource (PIR): About PIR, Resources of PIR, Databases of PIR, Data Retrieval in PIR.

Swiss-Prot: Introduction and Salient Features.

# **Unit 4. Sequence Alignments**

(10 Lectures)

Introduction, Concept of Alignment, Pairwise sequence alignment (PSA), Multiple Sequence Alignment (MSA), MSA by CLUSTALW, Scoring Matrices, Percent Accepted Mutation (PAM), Blocks of Amino Acid Substitution Matrix (BLOSUM). Dynamic Programming Algorithms.

# **Unit 5. Molecular Phylogeny**

(8 Lectures)

Methods of Phylogeny, Software for Phylogenetic Analyses, Consistency of Molecular Phylogenetic Prediction.

# **Unit 6. Applications of Bioinformatics**

(7 Lectures)

Structural Bioinformatics in Drug Discovery, Quantitative structure-activity relationship (QSAR) techniques in Drug Design, Microbial genome applications, Crop improvement

# Course Code: BD502P DSE Course – II - Practical: Bioinformatics

- 1. Nucleic acid and protein databases.
- 2. Sequence retrieval from databases.
- 3. Sequence alignment.
- 4. Similarity searches using BLAST/FASTA
- 5. Construction of phylogenetic tree.

- 1. Ghosh Z. and Bibekanand M. (2008) Bioinformatics: Principles and Applications. Oxford University Press.
- 2. Pevsner J. (2009) Bioinformatics and Functional Genomics. II Edition. Wiley-Blackwell.
- 3. Campbell A. M., Heyer L. J. (2006) Discovering Genomics, Proteomics and Bioinformatics. II Edition. Benjamin Cummings.

# Course Code: BD503T DSE Course – II: Research Methodology

The objective of this course is to expose the students to methods of carrying out and reporting research in different fields

Credit: Theory 4; Practical 2 Lectures: 60

# **Theory**

# **Unit 1: Basic concepts of research**

(10 lectures)

Research-definition and types of research (Descriptive vs analytical; applied vs fundamental; quantitative vs qualitative; conceptual vs emperical). Research methods vs methodology. Literature-review and its consolidation; Library research; field research; laboratory research.

# **Unit 2: General laboratory practices**

(12 lectures)

Common calculations in botany laboratories. Understanding the details on the label of reagent bottles. Molarity and normality of common acids and bases. Preparation of solutions. Dilutions. Percentage solutions. Molar, molal and normal solutions. Technique of handling micropipettes; Knowledge about common toxic chemicals and safety measures in their handling.

# **Unit 3: Data collection and documentation of observations**

(6 lectures)

Maintaining a laboratory record; Tabulation and generation of graphs. Imaging of tissuespecimens and application of scale bars. The art of field photography.

#### **Unit 4: Overview of Biological Problems**

(6 lectures)

History; Key biology research areas, Model organisms in biology (A Brief overview): Genetics, Physiology, Biochemistry, Molecular Biology, Cell Biology, Genomics, Proteomics-Transcriptional regulatory network.

# **Unit 5: Methods to study plant cell/tissue structure**

(6 lectures)

Whole mounts, peel mounts, squash preparations, clearing, maceration and sectioning; Tissue preparation: living vs fixed, physical vs chemical fixation, coagulating fixatives, non-coagulant fixatives; tissue dehydration using graded solvent series; Paraffin and plastic infiltration; Preparation of thin and ultrathin sections.

# **Unit 6: Plant microtechniques**

(12 lectures)

Staining procedures, classification and chemistry of stains. Staining equipment. Reactive dyes

and fluorochromes (including genetically engineered protein labeling with GFP and other tags). Cytogenetic techniques with squashed plant materials.

# Unit 7: The art of scientific writing and its presentation

(8 lectures)

Numbers, units, abbreviations and nomenclature used in scientific writing. Writing references. Powerpoint presentation. Poster presentation. Scientific writing and ethics, Introduction to copyright-academic misconduct/plagiarism.

# Course Code: BD503P DSE Course – III - Practical: Research Methodology

- 1. Experiments based on chemical calculations.
- 2. Plant microtechnique experiments.
- 3. The art of imaging of samples through microphotography and field photography.
- 4. Poster presentation on defined topics.
- 5. Technical writing on topics assigned.

- 1. Dawson, C. (2002). Practical research methods. UBS Publishers, New Delhi.
- 2. Stapleton, P., Yondeowei, A., Mukanyange, J., Houten, H. (1995). Scientific writing for agricultural research scientists a training reference manual. West Africa Rice Development Association, Hong Kong.
- 3. Ruzin, S.E. (1999). Plant microtechnique and microscopy. Oxford University Press, New York, U.S.A.

# Course Code: BD504T

# DSE Course – IV: Industrial and Environmental Microbiology

The objective of this course is to expose the students to application of different microbes for industrial purposes and also their role in the environment

(Credits: Theory-4, Practical-2)

# THEORY Lectures: 60

# Unit 1: Scope of microbes in industry and environment

(6 lectures)

# **Unit 2: Bioreactors/Fermenters and fermentation processes**

(12 lectures)

Solid-state and liquid-state (stationary and submerged) fermentations; Batch and continuous fermentations. Components of a typical bioreactor, Types of bioreactors-laboratory, pilotscale and production fermenters; Constantly stirred tank fermenter, tower fermenter, fixed bed and fluidized bed bioreactors and air-lift fermenter.

A visit to any educational institute/ industry to see an industrial fermenter, and other downstream processing operations.

# **Unit 3: Microbial production of industrial products**

(12 lectures)

Microorganisms involved, media, fermentation conditions, downstream processing and uses; Filtration, centrifugation, cell disruption, solvent extraction, precipitation and ultrafiltration, lyophilization, spray drying; Hands on microbial fermentations for the production and estimation (qualitative and quantitative) of Enzyme: amylase or lipase activity, Organic acid (citric acid or glutamic acid), alcohol (Ethanol) and antibiotic (Penicillin)

# Unit 4: Microbial enzymes of industrial interest and enzyme immobilization (8 lectures)

Microorganisms for industrial applications and hands on screening microorganisms for casein hydrolysis; starch hydrolysis; cellulose hydrolysis. Methods of immobilization, advantages and applications of immobilization, large scale applications of immobilized enzymes (glucose isomerase and penicillin acylase).

# **Unit 5: Microbes and quality of environment.** (6 lectures)

Distribution of microbes in air; Isolation of microorganisms from soil, air and water.

#### Unit 6: Microbial flora of water.

(8 lectures)

Water pollution, role of microbes in sewage and domestic waste water treatment systems. Determination of BOD, COD, TDS and TOC of water samples; Microorganisms as indicators of water quality, check coliform and fecal coliform in water samples.

# Unit 7: Microbes in agriculture and remediation of contaminated soils. (8 lectures)

Biological fixation; Mycorrhizae; Bioremediation of contaminated soils. Isolation of root nodulating bacteria, arbuscular mycorrhizal colonization in plant roots.

# Course Code: BD504P DSE Course – IV- Practical: Industrial and Environmental Microbiology

- 1. Principles and functioning of instruments in microbiology laboratory
- 2. Hands on sterilization techniques and preparation of culture media.

- 1. Pelzar, M.J. Jr., Chen E.C. S., Krieg, N.R. (2010). Microbiology: An application based approach. Tata McGraw Hill Education Pvt. Ltd., Delhi.
- 2. Tortora, G.J., Funke, B.R., Case. C.L. (2007). Microbiology. Pearson Benjamin Cummings, San Francisco, U.S.A. 9th edition.

# Course Code: BD605T DSE Course – V: Plant Breeding

The objective of this course is to expose the students to different methods of plant improvement and breeding techniques

(Credits: Theory-4, Practical-2)

# THEORY

Lectures: 60

# **Unit 1: Plant Breeding**

(10 lectures)

Introduction and objectives. Breeding systems: modes of reproduction in crop plants. Important achievements and undesirable consequences of plant breeding.

# **Unit 2: Methods of crop improvement**

(20 lectures)

Introduction: Centres of origin and domestication of crop plants, plant genetic resources; Acclimatization; Selection methods: For self pollinated, cross pollinated and vegetatively propagated plants; Hybridization: For self, cross and vegetatively propagated plants – Procedure, advantages and limitations.

# **Unit 3: Quantitative inheritance**

(10 lectures)

Concept, mechanism, examples of inheritance of Kernel colour in wheat, Skin colour in human beings. Monogenic vs polygenic Inheritance.

# **Unit 4: Inbreeding depression and heterosis**

(10 lectures)

History, genetic basis of inbreeding depression and heterosis; Applications.

# **Unit 5: Crop improvement and breeding**

(10 lectures)

Role of mutations; Polyploidy; Distant hybridization and role of biotechnology in crop improvement.

# Course Code: BD605P DSE Course – V - Practical: Plant Breeding

- 1) Hybridization technique Selection and preparation of parents, floral biology study, emasculation, bagging, pollination.
- 2) Study of pollen morphology and viability
- 3) Study of purity of seeds from commercial seed samples
- 4) Breeding importance of some common crop plants

- 1. Singh, B.D. (2005). Plant Breeding: Principles and Methods. Kalyani Publishers. 7<sup>th</sup> edition.
- 2. Chaudhari, H.K. (1984). Elementary Principles of Plant Breeding. Oxford IBH.  $^{\rm nd}_{\rm 2}$  edition.
- 3. Acquaah, G. (2007). Principles of Plant Genetics & Breeding. Blackwell Publishing.

# **Course Code: BD606T**

# **DSE Course – VI: Natural Resource Management**

The objective of this course is to expose the students to different natural resources and their management practices

# THEORY

Lectures: 60

**Unit 1: Natural resources** 

(2 lectures)

Definition and types.

**Unit 2: Sustainable utilization** 

(8 lectures)

Concept, approaches (economic, ecological and socio-cultural).

Unit 3: Land (8 lectures)

Utilization (agricultural, pastoral, horticultural, silvicultural); Soil degradation and management.

Unit 4: Water (8 lectures)

Fresh water (rivers, lakes, groundwater, aquifers, watershed); Marine; Estuarine; Wetlands; Threats and management strategies.

#### **Unit 5: Biological Resources**

(12 lectures)

Biodiversity-definition and types; Significance; Threats; Management strategies; Biodiversity Hot Spot (Terrestrial & Marine), IUCN Species categories, In situ & Ex situ conservation, Bioprospecting; IPR; CBD; National Biodiversity Action Plan). Biodiversity and Sustainable development

Unit 6: Forests (6 lectures)

Definition, Cover and its significance (with special reference to India); Major and minor forestproducts; Depletion; Management.

Unit 7: Energy (6 lectures)

Renewable and non-renewable sources of energy

# **Unit 8: Contemporary practices in resource management**

(8 lectures)

EIA, GIS, Participatory Resource Appraisal, Ecological Footprint with emphasis on carbon footprint, Resource Accounting; Waste management.

# Unit 9: National and international efforts in resource management and conservation

(4 lectures)

National and international efforts in natural resource management and their conservation approaches

# Course Code: BD606P DSE Course – VI - Practical: Natural Resource Management

- 1. Estimation of solid waste generated by a domestic system (biodegradable and non-biodegradable) and its impact on land degradation.
- 2. Collection of data on forest cover of specific area.
- 3. Measurement of dominance of woody species by DBH (diameter at breast height) method.
- 4. Calculation and analysis of ecological footprint.
- 5. Ecological modeling.

- 1. Vasudevan, N. (2006). Essentials of Environmental Science. Narosa Publishing House, New Delhi.
- 2. Singh, J. S., Singh, S.P. and Gupta, S. (2006). Ecology, Environment and Resource Conservation. Anamaya Publications, New Delhi.
- 3. Rogers, P.P., Jalal, K.F. and Boyd, J.A. (2008). An Introduction to Sustainable Development. Prentice Hall of India Private Limited, New Delhi.

# Course Code: BD607T

# **DSE Course – VII:** Horticultural Practices and Post-Harvest Technology

The objective of this course is to expose the students to different horticulture crops, cultivation and post-harvest technologies

(Credits: Theory-4, Practical-2)

# **THEORY**

Lectures: 60

Unit 1: Introduction (4 lectures)

Scope and importance, Branches of horticulture; Role in rural economy and employment generation; Importance in food and nutritional security; Urban horticulture and ecotourism.

#### **Unit 2: Ornamental plants**

(4 lectures)

Types, classification (annuals, perennials, climbers and trees); Identification and salient features of some ornamental plants [rose, marigold, gladiolus, carnations, orchids, poppies, gerberas, tuberose, sages, cacti and succulents (opuntia, agave and spurges)] Ornamental flowering trees (Indian laburnum, gulmohar, Jacaranda, Lagerstroemia, fishtail and areca palms, semul, coraltree).

# **Unit 3: Fruit and vegetable crops**

(4 lectures)

Production, origin and distribution; Description of plants and their economic products; Management and marketing of vegetable and fruit crops; Identification of some fruits and vegetable varieties (citrus, banana, mango, chillies and cucurbits).

# **Unit 4: Horticultural techniques**

(8 lectures)

Application of manure, fertilizers, nutrients and PGRs; Weed control; Biofertilizers, biopesticides; Irrigation methods (drip irrigation, surface irrigation, furrow and border irrigation); Hydroponics; Propagation Methods: asexual (grafting, cutting, layering, budding), sexual (seed propagation), Scope and limitations.

# Unit 5: Landscaping and garden design

(6 lectures)

Planning and layout (parks and avenues); gardening traditions - Ancient Indian, European, Mughal and Japanese Gardens; Urban forestry; policies and practices.

Unit 6: Floriculture (6 lectures)

Cut flowers, bonsai, commerce (market demand and supply); Importance of flower shows and exhibitions.

#### **Unit 7: Post-harvest technology**

(10 lectures)

Importance of post harvest technology in horticultural crops; Evaluation of quality traits; Harvesting and handling of fruits, vegetables and cut flowers; Principles, methods of preservation and processing; Methods of minimizing loses during storage and transportation; Food irradiation - advantages and disadvantages; food safety.

# **Unit 8: Disease control and management**

(8 lectures)

Field and post-harvest diseases; Identification of deficiency symptoms; remedial measures and nutritional management practices; Crop sanitation; IPM strategies (genetic, biological andchemical methods for pest control); Quarantine practices; Identification of common diseases andpests of ornamentals, fruits and vegetable crops.

# **Unit 9: Horticultural crops - conservation and management**

(10 lectures)

Documentation and conservation of germplasm; Role of micropropagation and tissue culture techniques; Varieties and cultivars of various horticultural crops; IPR issues; National, international and professional societies and sources of information on horticulture.

# Unit 10: Field trip

Field visits to gardens, standing crop sites, nurseries, vegetable gardens and horticultural fields at IARI or other suitable locations.

# **Course Code: BD607P**

# DSE Course – VII-Practical: Horticultural Practices and Post-Harvest Technology

- 1) Tools and implements, layout of nutrition garden preparation of nursery beds, sowing vegetable seeds, digging pits for fruit plants and planting, layout of irrigation systems
- 2) Preparation of Organic manure, Preparation and application of fertilizer mixtures preparation and application of growth regulators
- 3) Grafting, cuttings of fruit plants
- 4) Preparation of Bonsai
- 5) Identification and management of nutritional disorder in fruits and vegetables assessment of bearing habits
- 6) Harvesting, grading, packing and storage of horticultural crops.

- 1. Singh, D. & Manivannan, S. (2009). Genetic Resources of Horticultural Crops. Ridhi International, Delhi, India.
- 2. Swaminathan, M.S. and Kochhar, S.L. (2007). Groves of Beauty and Plenty: An Atlas of Major Flowering Trees in India. Macmillan Publishers, India.
- 3. NIIR Board (2005). Cultivation of Fruits, Vegetables and Floriculture. National Institute of Industrial Research Board, Delhi.
- 4. Kader, A.A. (2002). Post-Harvest Technology of Horticultural Crops. UCANR Publications, USA.
- 5. Capon, B. (2010). Botany for Gardeners. 3<sup>rd</sup> Edition. Timber Press, Portland, Oregon.

# Course Code: BD608T DSE Course – VIII: Biostatistics

The objective of this course is to expose the students to different statistical tools for Biological data analysis

(Credits: Theory-4, Practical-2)

# THEORY Lectures: 60

Unit 1:Biostatistics (12 lectures)

Definition - statistical methods - basic principles. Variables - measurements, functions, limitations and uses of statistics.

# Unit 2: Collection of data primary and secondary

(12 lectures)

Types and methods of data collection procedures - merits and demerits. Classification - tabulation and presentation of data - sampling methods.

# **Unit 3:Measures of central tendency**

(14 lectures)

Mean, median, mode, geometric mean - merits & demerits. Measures of dispersion - range, standard deviation, mean deviation, quartile deviation - merits and demerits; Co- efficient of variations.

Unit 4:Correlation (12 lectures)

Types and methods of correlation, regression, simple regression equation, fitting prediction, similarities and dissimilarities of correlation and regression

#### **Unit 5:Statistical inference**

(10 lectures)

Hypothesis - simple hypothesis - student 't' test - chi square test.

# Course Code: BD608P DSE Course – VIII - Practical: Biostatistics

#### **Practical**

- 1) Calculation of mean, standard deviation and standard error
- 2) Calculation of correlation coefficient values and finding out the probability
- 3) Calculation of 'F' value and finding out the probability value for the F value.

- 1. Biostatistic, Danniel, W.W., 1987. New York, John Wiley Sons.
- 2. An introduction to Biostatistics, 3rd edition, Sundarrao, P.S.S and Richards, J. Christian Medical College, Vellore
- 3. Statistical Analysis of epidemiological data, Selvin, S., 1991. New York University Press.
- 4. Statistics for Biology, Boston, Bishop, O.N. Houghton, Mifflin.
- 5. The Principles of scientific research, Freedman, P. New York, Pergamon Press.
- 6. Statistics for Biologists, Campbell, R.C., 1998. Cambridge University Press.

CBCS Undergraduate Programme, 2018: Botany Honours (Last updated: 08-04-2019)

**Generic Elective Courses** 

# **Generic Elective**

# I. Biodiversity (Microbes, Algae, Fungi, Lichen and Archegoniate)

The objective of this course is to expose the students to different forms of plant life

(Credits: Theory-4, Practical-2)

# THEORY

Lectures: 60

Unit 1: Microbes (10 lectures)

Viruses – Discovery, general structure, replication (general account), DNA virus (T-phage); Lytic and lysogenic cycle, RNA virus (TMV); Economic importance; Bacteria – Discovery, General characteristics and cell structure; Reproduction – vegetative, asexual and recombination (conjugation, transformation and transduction); Economic importance.

Unit 2: Algae (10 lectures)

General characteristics; Ecology and distribution; Range of thallus organization and reproduction; Classification of algae; Morphology and life-cycles of the following: *Nostoc*, *Chlamydomonas, Oedogonium, Vaucheria, Fucus, Polysiphonia*. Economic importance of algae.

Unit 3: Fungi (12 lectures)

Introduction- General characteristics, ecology and significance, range of thallus organization, cell wall composition, nutrition, reproduction and classification; True Fungi- General characteristics, ecology and significance, life cycle of *Rhizopus* (Zygomycota) *Penicillium,Alternaria* (Ascomycota), *Puccinia, Agaricus* (Basidiomycota); Symbiotic Associations-Lichens:General account, reproduction and significance; Mycorrhiza: ectomycorrhiza and endomycorrhiza and their significance

Unit 4: Lichen (2 lectures)

General account, types and importance

# **Unit 5: Introduction to Archegoniate (2 lectures)**

Unifying features of archegoniates, Transition to land habit, Alternation of generations.

Unit 6: Bryophytes (10 lectures)

General characteristics, adaptations to land habit, Classification, Range of thallus organization. Classification (up to family), morphology, anatomy and reproduction of *Marchantia* and *Funaria*. (Developmental details not to be included). Ecology and economic importance of bryophytes with special mention of *Sphagnum*.

Unit 7: Pteridophytes (8 lectures)

General characteristics, classification, Early land plants (*Cooksonia* and *Rhynia*). Classification (up to family), morphology, anatomy and reproduction of *Selaginella*, *Equisetum* and *Pteris*.(Developmental details not to be included).Heterospory and seed habit, stelar evolution.Ecological and economical importance of Pteridophytes.

# **Unit 8: Gymnosperms**

(6 lectures)

General characteristics; Classification (up to family), morphology, anatomy and reproduction of *Cycas* and *Pinus* (Developmental details not to be included). Ecological and economical importance.

#### **Practical**

- 5. EMs/Models of viruses T-Phage and TMV, Line drawing/Photograph of Lytic and Lysogenic Cycle.
- 6. Types of Bacteria from temporary/permanent slides/photographs; EM bacterium; Binary Fission; Conjugation; Structure of root nodule.
- 7. Gram staining
- 8. Study of vegetative and reproductive structures of *Nostoc*, *Chlamydomonas* (electron micrographs), *Oedogonium*, *Vaucheria*, *Fucus\* and Polysiphonia* through temporary preparations and permanent slides. (\* *Fucus* Specimen and permanent slides)
- 9. *Rhizopus and Penicillium*: Asexual stage from temporary mounts and sexual structuresthrough permanent slides.
- 10. Alternaria: Specimens/photographs and tease mounts.
- 11. *Puccinia*: Herbarium specimens of Black Stem Rust of Wheat and infected Barberryleaves; section/tease mounts of spores on Wheat and permanent slides of both the hosts.
- 12. *Agaricus*: Specimens of button stage and full grown mushroom; Sectioning of gills of *Agaricus*.
- 13. Lichens: Study of growth forms of lichens (crustose, foliose and fruticose)
- 14. Mycorrhiza: ecto mycorrhiza and endo mycorrhiza (Photographs)
- 15. *Marchantia* morphology of thallus, w.m. rhizoids and scales, v.s. thallus throughgemma cup, w.m. gemmae (all temporary slides), v.s. antheridiophore, archegoniophore, l.s. sporophyte (all permanent slides).
- 16. *Funaria* morphology, w.m. leaf, rhizoids, operculum, peristome, annulus, spores(temporary slides); permanent slides showing antheridial and archegonial heads, l.s. capsule and protonema.

- 17. *Selaginella* morphology, w.m. leaf with ligule, t.s. stem, w.m. strobilus, w.m.microsporophyll and megasporophyll (temporary slides), l.s. strobilus (permanent slide).
- 18. *Equisetum* morphology, t.s. internode, l.s. strobilus, t.s. strobilus, w.m. sporangiophore, w.m. spores (wet and dry)(temporary slides); t.s rhizome (permanent slide).
- 19. *Pteris* morphology, t.s. rachis, v.s. sporophyll, w.m. sporangium, w.m. spores(temporary slides), t.s. rhizome, w.m. prothallus with sex organs and young sporophyte (permanent slide).
- 20. *Cycas* morphology (coralloid roots, bulbil, leaf), t.s. coralloid root, t.s. rachis, v.s. leaflet,v.s. microsporophyll, w.m. spores (temporary slides), l.s. ovule, t.s. root (permanent slide).
- 21. *Pinus* morphology (long and dwarf shoots, w.m. dwarf shoot, male and female), w.m.dwarf shoot, t.s. needle, t.s. stem, , l.s./t.s. male cone, w.m. microsporophyll, w.m. microspores (temporary slides), l.s. female cone, t.l.s. &r.l.s. stem (permanent slide).

- 1. nd Kumar, H.D. (1999). Introductory Phycology. Affiliated East-West. Press Pvt. Ltd. Delhi. 2 edition.
- 2. Tortora, G.J., Funke, B.R., Case, C.L. (2010). Microbiology: An Introduction, Pearson Benjamin Cummings, U.S.A. 10 edition.
- 3. Sethi, I.K. and Walia, S.K. (2011). Text book of Fungi & Their Allies, MacMillan Publishers Pvt. Ltd., Delhi.
- 4. Alexopoulos, C.J., Mims, C.W., Blackwell, M. (1996). Introductory Mycology, John th
  Wiley and Sons (Asia), Singapore. 4 edition.
- 5. Raven, P.H., Johnson, G.B., Losos, J.B., Singer, S.R., (2005). Biology. Tata McGraw Hill, Delhi, India.
- 6. Vashishta, P.C., Sinha, A.K., Kumar, A., (2010). Pteridophyta, S. Chand. Delhi, India.
- 7. Bhatnagar, S.P. and Moitra, A. (1996). Gymnosperms. New Age International (P) Ltd Publishers, New Delhi, India.
- 8. Parihar, N.S. (1991). An introduction to Embryophyta. Vol. I. Bryophyta. Central Book Depot, Allahabad.

# Generic Elective II. Plant Ecology and Taxonomy

The objective of this course is to expose the students to interaction of plant life with the surroundings and also to identification, classification and nomenclature of plants (Credits: Theory-4, Practical-2)

# THEORY Lectures: 60

Unit 1: Introduction (2 lectures)

# **Unit 2: Ecological factors**

(10 lectures)

Soil: Origin, formation, composition, soil profile. Water: States of water in the environment, precipitation types. Light and temperature: Variation Optimal and limiting factors; Shelford law of tolerance. Adaptation of hydrophytes and xerophytes

#### **Unit 3: Plant communities**

(6 lectures)

Characters; Ecotone and edge effect; Succession; Processes and types

Unit 4: Ecosystem (8 lectures)

Structure; energy flow trophic organisation; Food chains and food webs, Ecological pyramids production and productivity; Biogeochemical cycling; Cycling of carbon, nitrogen and phosphorous

**Unit 5: Phytogeography** 

(4 lectures)

Principle biogeographical zones; Endemism

**Unit 6: Introduction to plant taxonomy** 

(2 lectures)

(4 lectures)

Identification, Classification, Nomenclature.

Unit 7: Identification

Functions of Herbarium, important herbaria and botanical gardens of the world and India;

Documentation: Flora, Keys: single access and multi-access

Unit 8: Taxonomic evidences from palynology, cytology, phytochemistry and molecular data.

(6 lectures)

# **Unit 9: Taxonomic hierarchy**

(2 lectures)

Ranks, categories and taxonomic groups

# **Unit 10 Botanical nomenclature**

(6 lectures)

Principles and rules (ICN); ranks and names; binominal system, typification, author citation, valid publication, rejection of names, principle of priority and its limitations.

#### **Unit 11 Classification** (6 lectures)

Types of classification-artificial, natural and phylogenetic. Bentham and Hooker (upto series), Engler and Prantl (upto series).

# Unit 12 Biometrics, numerical taxonomy and cladistics (4 lectures)

Characters; variations; OTUs, character weighting and coding; cluster analysis; phenograms, cladograms (definitions and differences).

#### **Practical**

- 1. Study of instruments used to measure microclimatic variables: Soil thermometer, maximum and minimum thermometer, anemometer, psychrometer/hygrometer, rain gauge and lux meter.
- 2. Determination of pH, and analysis of two soil samples for carbonates, chlorides, nitrates, sulphates, organic matter and base deficiency by rapid field test.
- 3. Comparison of bulk density, porosity and rate of infiltration of water in soil of three habitats.
- 4. (a) Study of morphological adaptations of hydrophytes and xerophytes (four each). (b)Study of biotic interactions of the following: Stem parasite (*Cuscuta*), Root parasite (*Orobanche*), Epiphytes, Predation (Insectivorous plants)
- 5. Determination of minimal quadrat size for the study of herbaceous vegetation in the college campus by species area curve method. (species to be listed)
- 6. Quantitative analysis of herbaceous vegetation in the college campus for frequency and comparison with Raunkiaer's frequency distribution law
- 7. Study of vegetative and floral characters of the following families (Description, V.S. flower, section of ovary, floral diagram/s, floral formula/e and systematic position according to Bentham & Hooker's system of classification):Brassicaceae *Brassica*, *Alyssum / Iberis*; Asteraceae *Sonchus/Launaea*, *Vernonia/Ageratum*, *Eclipta/Tridax*; Solanaceae *Solanum nigrum*, *Withania*; Lamiaceae *Salvia*, *Ocimum*; Liliaceae *Asphodelus / Lilium / Allium*.
- 8. Mounting of a properly dried and pressed specimen of any wild plant with herbarium label (to be submitted in the record book).

- th

  Kormondy, E.J. (1996). Concepts of Ecology. Prentice Hall, U.S.A. 4 edition.

  th

  Sharma, P.D. (2010) Ecology and Environment. Rastogi Publications, Meerut, India. 8 edition

  Simpson, M.G. (2006). *Plant Systematics*. Elsevier Academic Press, San Diego, CA, U.S.A.
- 4. Singh, G. (2012). *Plant Systematics:* Theory and Practice. Oxford & IBH Pvt. Ltd., New rd
  Delhi. 3 edition.

# Generic Elective

# III. Plant Anatomy and Embryology

The objective of this course is to expose the students to the types of plant tissues their arrangement and also to plant reproduction

(Credits: Theory-4, Practical-2)

# THEORY

Lectures: 60

# **Unit 1: Meristematic and permanent tissues**

(8 lectures)

Root and shoot apical meristems; Simple and complex tissues

Unit 2: Organs (4 lectures)

Structure of dicot and monocot root stem and leaf.

# **Unit 3: Secondary Growth**

(8 lectures)

Vascular cambium – structure and function, seasonal activity. Secondary growth in root and stem, Wood (heartwood and sapwood)

# **Unit 4: Adaptive and protective systems**

(8 lectures)

Epidermis, cuticle, stomata; General account of adaptations in xerophytes and hydrophytes.

**Unit 5: Structural organization of flower (8 lectures)** Structure of anther and pollen; Structure and types of ovules; Types of embryo sacs, organization and ultrastructure of mature embryo sac.

# **Unit 6: Pollination and fertilization**

(8 lectures)

Pollination mechanisms and adaptations; Double fertilization; Seed-structure appendages and dispersal mechanisms.

# **Unit 7: Embryo and endosperm**

(8 lectures)

Endosperm types, structure and functions; Dicot and monocot embryo; Embryoendosperm relationship

# **Unit 8: Apomixis and polyembryony**

(8 lectures)

Definition, types and Practical applications

#### **Practical**

- 1. Study of meristems through permanent slides and photographs.
- 2. Tissues (parenchyma, collenchyma and sclerenchyma); Macerated xylary elements,

Phloem (Permanent slides, photographs)

- 3. Stem: Monocot: Zea mays; Dicot: Helianthus; Secondary: Helianthus (only Permanent slides).
- 4. Root: Monocot: Zea mays; Dicot: Helianthus; Secondary: Helianthus (only Permanent slides).
- 5. Leaf: Dicot and Monocot leaf (only Permanent slides).

- 6. Adaptive anatomy: Xerophyte (*Nerium* leaf); Hydrophyte (*Hydrilla* stem).
- 7. Structure of anther (young and mature), tapetum (amoeboid and secretory) (Permanent slides).
- 8. Types of ovules: anatropous, orthotropous, circinotropous, amphitropous/ campylotropous.
- 9. Female gametophyte: *Polygonum* (monosporic) type of Embryo sac Development (Permanent slides/photographs).
- 10. Ultrastructure of mature egg apparatus cells through electron micrographs.
- 11. Pollination types and seed dispersal mechanisms (including appendages, aril, caruncle) (Photographs and specimens).
- 12. Dissection of embryo/endosperm from developing seeds.
- 13. Calculation of percentage of germinated pollen in a given medium.

- 1. Bhojwani, S.S. & Bhatnagar, S.P. (2011). Embryology of Angiosperms. Vikas Publication House Pvt. Ltd. New Delhi. 5 edition.
- 2. Mauseth, J.D. (1988). Plant Anatomy. The Benjamin/Cummings Publisher, USA.

# Generic Elective IV. Plant Physiology and Metabolism

(Credits: Theory-4, Practical-2)

# THEORY Lectures: 60

#### **Unit 1: Plant-water relations**

(8 lectures)

Importance of water, water potential and its components; Transpiration and its significance; Factors affecting transpiration; Root pressure and guttation.

# Unit 2: Mineral nutrition (8 lectures)

Essential elements, macro and micronutrients; Criteria of essentiality of elements; Role of essential elements; Transport of ions across cell membrane, active and passive transport, carriers, channels and pumps.

# **Unit 3: Translocation in phloem.**

(6 lectures)

Composition of phloem sap, girdling experiment; Pressure flow model; Phloem loading and unloading

# **Unit 4: Photosynthesis**

(12 lectures)

Photosynthetic Pigments (Chl a, b, xanthophylls, carotene); Photosystem I and II, reaction center, antenna molecules; Electron transport and mechanism of ATP synthesis; C3, C4 and CAM pathways of carbon fixation; Photorespiration.

**Unit 5: Respiration** (6 lectures) Glycolysis, anaerobic respiration, TCA cycle; Oxidative phosphorylation, Glyoxylate, Oxidative Pentose Phosphate Pathway.

**Unit 6: Enzymes (4 lectures)** Structure and properties; Mechanism of enzyme catalysis and enzyme inhibition.

# **Unit 7: Nitrogen metabolism**

(4 lectures)

Biological nitrogen fixation; Nitrate and ammonia assimilation.

#### **Unit 8: Plant growth regulators**

(6 lectures)

Discovery and physiological roles of auxins, gibberellins, cytokinins, ABA, ethylene.

# Unit 9: Plant response to light and temperature

(6 lectures)

Photoperiodism (SDP, LDP, Day neutral plants); Phytochrome (discovery and structure), red and far red light responses on photomorphogenesis; Vernalization.

#### **Practical**

- 1. Determination of osmotic potential of plant cell sap by plasmolytic method.
- 2. To study the effect of two environmental factors (light and wind) on transpiration by excised twig.
- 3. Calculation of stomatal index and stomatal frequency of a mesophyte and a xerophyte.
- 4. Demonstration of Hill reaction.
- 5. Demonstrate the activity of catalase and study the effect of pH and enzyme concentration.
- 6. To study the effect of light intensity and bicarbonate concentration on O2 evolution in photosynthesis.
- 7. Comparison of the rate of respiration in any two parts of a plant.
- 8. Separation of amino acids by paper chromatography.

# **Demonstration experiments (any four)**

- 1. Bolting.
- 2. Effect of auxins on rooting.
- 3. Suction due to transpiration.
- 4. R.O.
- 5. Respiration in roots.

- 1. Hopkins, W.G., Huner, N.P., (2009). Introduction to Plant Physiology. John Wiley & Sons, U.S.A. 4 Edition.
- **2.** Bajracharya, D., (1999). Experiments in Plant Physiology- A Laboratory Manual. Narosa Publishing House, New Delhi.
- 3. Taiz, L., Zeiger, E., Møller, I.M. and Murphy, A (2015). Plant Physiology and

# Generic Elective V. Economic Botany and Plant Biotechnology (Credits: Theory-4, Practical-2)

# THEORY Lectures: 60

# **Unit 1: Origin of Cultivated Plants**

(4 lectures)

Concept of centres of origin, their importance with reference to Vavilov's work.

Unit 2: Cereals (4 lectures)

Wheat -Origin, morphology, uses

Unit 3: Legumes (6 lectures)

General account with special reference to Gram and soybean

**Unit 4: Spices** (**6 lectures**) General account with special reference to clove and black pepper (Botanical name, family, part used, morphology and uses)

Unit 5: Beverages (4 lectures)

Tea (morphology, processing, uses)

Unit 6: Oils and Fats (4 lectures)

General description with special reference to mustard

Unit 7: Fibre Yielding Plants (4 lectures)

General

4description with special reference to Cotton (Botanical name, family, part used,morphology and uses)

Unit 8: Introduction to biotechnology (2 lecture)

Unit 9: Plant tissue culture (8 lectures)

Micropropagation; haploid production through androgenesis and gynogenesis; brief account of embryo and endosperm culture with their applications

Unit 10: Recombinant DNA Techniques (18 lectures)

Blotting techniques: Northern, Southern and Western Blotting, DNA Fingerprinting; Molecular DNA markers i.e. RAPD, RFLP, SNPs; DNA sequencing, PCR and Reverse Transcriptase-PCR. Hybridoma and monoclonal antibodies, ELISA and

Immunodetection. Molecular diagnosis of human disease, Human gene Therapy.

#### **Practical**

- 1. Study of economically important plants: Wheat, Gram, Soybean, Black pepper, Clove Tea, Cotton, mustard through specimens, sections and microchemical tests (oil content, saponification)
- 2. Familiarization with basic equipments in tissue culture.
- 3. Study through photographs: Anther culture, somatic embryogenesis, endosperm and embryo culture; micropropagation.
- 4. Study of molecular techniques: PCR, Blotting techniques, AGE and PAGE.

- Kochhar, S.L. (2011). Economic Botany in the Tropics, MacMillan Publishers India Ltd., New Delhi. 4 edition.
- 2. Bhojwani, S.S. and Razdan, M.K., (1996). Plant Tissue Culture: Theory and Practice. Elsevier Science Amsterdam. The Netherlands.
- 3. Glick, B.R., Pasternak, J.J. (2003). Molecular Biotechnology- Principles and Applications of recombinant DNA. ASM Press, Washington.

# Generic Elective VI. Environmental Biotechnology (Credits: Theory-4, Practical-2)

# THEORY Lectures: 60

# Unit 1:Environment (4 lectures)

Basic concepts and issues, global environmental problems - ozone depletion, UV-B, greenhouse effect and acid rain due to anthropogenic activities, their impact and biotechnological approaches for management.

# **Unit 2: Environmental problems**

(6 lectures)

Environmental pollution - types of pollution, sources of pollution, measurement of pollution, methods of measurement of pollution, fate of pollutants in the environment, Bioconcentration, bio/geomagnification.

# Unit 3:Microbiology of waste water treatment

(8 lectures)

Aerobic process - activated sludge, oxidation ponds, trickling filter, towers, rotating discs, rotating drums, oxidation ditch. Anaerobic process - anaerobic digestion, anaerobic filters, up-flow anaerobic sludge blanket reactors. Treatment schemes for waste waters of dairy, distillery, tannery, sugar and antibiotic industries.

# **Unit 4:Xenobiotic compounds**

(10 lectures)

Organic (chlorinated hydrocarbons, substituted simple aromatic compounds, polyaromatic hydrocarbons, pesticides, surfactants) and inorganic (metals, radionuclides, phosphates, nitrates). Bioremediation of xenobiotics in environment - ecological consideration, decay behavior and degradative plasmids, molecular techniques in bioremediation.

# Unit 5:Role of immobilized cells/enzymes in treatment of toxic compounds (6 lectures)

Biopesticides, bioreactors, bioleaching, biomining, biosensors, biotechniques for air pollution abatement and odour control.

#### **Unit 6:Sustainable Development**

(8 lectures)

Economics and Environment: Economic growth, Gross National Productivity and the quality of life, Tragedy of Commons, Economics of Pollution control, Cost-benefit and cost effectiveness analysis, WTO and Environment, Corporate Social Responsibility, Environmental awareness and Education; Environmental Ethics.

# Unit 7: International Legislations, Policies for Environmental Protection (6 lectures)

Stockholm Conference (1972) and its declaration, WCED (1983) and Brundtland Report

(1987), Rio Earth Summit-UNCED (1992) and its declaration, Montreal Protocol - 1987, Basel Convention (1989), Kyoto Protocol - 1997, Ramsar Convention 1971.

# Unit 8: National Legislations, Policies for Pollution Management (6 lectures)

Salient features of Wild life protection act 1972, Water Pollution (Prevention and Control) Act-1974, Forest conservation act 1980, Air Pollution (Prevention and Control) Act-1981, National Environmental Policy -2006, Central and State Pollution Control Boards: Constitution and power.

# Unit 9: Public Participation for Environmental Protection (6 lectures)

Environmental movement and people's participation with special references to Gandhamardan, Chilika and Narmada Bachao Andolan, Chipko and Silent valley Movement; Women and Environmental Protection, Role of NGO in bringing environmental awareness and education in the society.

#### **Practical**

- 1. Water/Soil analysis DO, salinity, pH, chloride, total hardness, alkalinity, acidity, nitrate, calcium, Magnesium and phosphorus.
- 2. Gravimetric analysis-Total solid, dissolved solid, suspended solid in an effluent
- 3. Microbial assessment of air (open plate and air sample) and water

- 1. Waste water engineering treatment, disposal and reuse, Metcalf and Eddy Inc., Tata McGraw Hill, New Delhi.
- 2. Environmental Chemistry, AK. De, Wiley Eastern Ltd, New Delhi.
- 3. Introduction to Biodeterioration, D.Allsopp and K.J. Seal, ELBS / Edward Arnold.
- 4. Bioremidation, Baaker, KH and Herson D.S., 1994. Mc.GrawHill Inc, NewYork.
- 5. Industrial and Environmental Biotechnology Nuzhat Ahmed, Fouad M. Qureshi and Obaid Y. Khan, 2006. Horizon Press.
- 6. Environmental Molecular Biology, Paul. A, Rochelle, 2001. Horizon Press.
- 7. Environmental Protection and Laws by Jadhav and Bhosale, V.M.Himalaya publ. House
  - 13. Biodiversity Assessment and Conservation by PC Trivedi, Agrobios publ.

CBCS Undergraduate Programme, 2018: Botany Honours (Last updated: 08-04-2019)

**Skill Enhancement Courses** 

# **Skill Enhancement Course**

# **SEC-I: Biofertilizers**

(Credits 2)

Lectures: 30

**Unit 1:**General account about the microbes used as biofertilizer – Rhizobium – isolation, identification, mass multiplication, carrier based inoculants, Actinorrhizal symbiosis.

(4 lectures)

Unit 2:Azospirillum: isolation and mass multiplication – carrier based inoculant, associative effect of different microorganisms. Azotobacter: classification, characteristics – crop response to Azotobacter inoculum, maintenance and mass multiplication. (8 lectures)

**Unit 3:**Cyanobacteria (blue green algae), *Azolla* and *Anabaena azollae* association, nitrogen fixation, factors affecting growth, blue green algae and *Azolla* in rice cultivation. (**4 lectures**)

**Unit 4:** Mycorrhizal association, types of mycorrhizal association, taxonomy, occurrence and distribution, phosphorus nutrition, growth and yield – colonization of VAM – isolation and inoculum production of VAM, and its influence on growth and yield of crop plants.

(8 lectures)

Unit 5:Organic farming – Green manuring and organic fertilizers, Recycling of bio-degradable municipal, agricultural and Industrial wastes – biocompost making methods, types and method of vermicomposting – field Application. (6 lectures)

- 1. Dubey, R.C., 2005 A Text book of Biotechnology S.Chand & Co, New Delhi.
- 2. Kumaresan, V. 2005, Biotechnology, Saras Publications, New Delhi.
- 3. John Jothi Prakash, E. 2004. Outlines of Plant Biotechnology. Emkay Publication, New Delhi.
- 4. Sathe, T.V. 2004 Vermiculture and Organic Farming. Daya publishers.
- 5. Subha Rao, N.S. 2000, Soil Microbiology, Oxford & IBH Publishers, New Delhi.
- 6. Vayas, S.C, Vayas, S. and Modi, H.A. 1998 Bio-fertilizers and organic Farming Akta Prakashan, Nadiad

# **Skill Enhancement Course**

# **SEC-II: Herbal Technology**

(Credits 2)

Lectures: 30

**Unit 1:**Herbal medicines: history and scope - definition of medical terms - role of medicinal plants in Siddha systems of medicine; cultivation - harvesting - processing - storage - marketing and utilization of medicinal plants. **(6 Lectures)** 

**Unit 2:** Pharmacognosy - systematic position m edicinal uses of the following herbs in curing various ailments; Tulsi, Ginger, Fenugreek, Indian Goose berry and Ashoka. (6 Lectures)

**Unit 3:**Phytochemistry - active principles and methods of their testing - identification and utilization of the medicinal herbs; *Catharanthus roseus* (cardiotonic), *Withania somnifera* (drugs acting on nervous system), *Clerodendron phlomoides* (anti-rheumatic) and *Centella asiatica* (memory booster). **(6 Lectures)** 

**Unit 4:** Analytical pharmacognosy: Drug adulteration - types, methods of drug evaluation - Biological testing of herbal drugs - Phytochemical screening tests for secondary metabolites (alkaloids, flavonoids, steroids, triterpenoids, phenolic compounds) **(8 Lectures)** 

**Unit 5:**Medicinal plant banks micro propagation of important species (*Withania somnifera*, neem and tulsi- Herbal foods-future of pharmacognosy) (**4 Lectures**)

- 1. Glossary of Indian medicinal plants, R.N.Chopra, S.L.Nayar and I.C.Chopra, 1956. C.S.I.R, New Delhi.
- 2. The indigenous drugs of India, Kanny, Lall, Dey and Raj Bahadur, 1984. International Book Distributors.
- 3. Herbal plants and Drugs Agnes Arber, 1999. Mangal Deep Publications.
  - 4. Ayurvedic drugs and their plant source. V.V. Sivarajan and Balachandran Indra 1994. Oxford IBH publishing Co.
- 5. Ayurveda and Aromatherapy. Miller, Light and Miller, Bryan, 1998. Banarsidass, Delhi.
- 6. Principles of Ayurveda, Anne Green, 2000. Thomsons, London.
- 7. Pharmacognosy, Dr.C.K.Kokate et al. 1999. Nirali Prakashan.

# Skill Enhancement Course SEC-III: Nursery and Gardening

(Credits 2)

# Lectures: 30

**Unit 1:** Nursery: definition, objectives and scope and building up of infrastructure for nursery, planning and seasonal activities - Planting - direct seeding and transplants.

# (4 Lectures)

Unit 2: Seed: Structure and types - Seed dormancy; causes and methods of breaking dormancy - Seed storage: Seed banks, factors affecting seed viability, genetic erosion - Seed production technology - seed testing and certification. (6 Lectures)

**Unit 3:**Vegetative propagation: air-layering, cutting, selection of cutting, collecting season, treatment of cutting, rooting medium and planting of cuttings - Hardening of plants - green house - mist chamber, shed root, shade house and glass house.

# (6Lectures)

Unit 4: Gardening: definition, objectives and scope - different types of gardening - landscape and home gardening - parks and its components - plant materials and design - computer applications in landscaping - Gardening operations: soil laying, manuring, watering, management of pests and diseases and harvesting.

(8 Lectures)

Unit 5:Sowing/raising of seeds and seedlings - Transplanting of seedlings - Study of cultivation of different vegetables: cabbage, brinjal, lady's finger, onion, garlic, tomatoes, and carrots - Storage and marketing procedures.(6 Lectures)

- 1. Bose T.K. & Mukherjee, D., 1972, Gardening in India, Oxford & IBH Publishing Co., New Delhi.
- 2. Sandhu, M.K., 1989, Plant Propagation, Wile Eastern Ltd., Bangalore, Madras.
- 3. Kumar, N., 1997, Introduction to Horticulture, Rajalakshmi Publications, Nagercoil.
- 4. Edmond Musser & Andres, Fundamentals of Horticulture, McGraw Hill Book Co., New Delhi.
- 5. Agrawal, P.K. 1993, Hand Book of Seed Technology, Dept. of Agriculture and Cooperation, National Seed Corporation Ltd., New Delhi.
- 6. Janick Jules. 1979. Horticultural Science. (3rd Ed.), W.H. Freeman and Co., San Francisco, USA.

#### **Skill Enhancement Course**

# **SEC-IV: Floriculture**

(Credits 2)

Lectures: 30

Unit 1:Introduction: History of gardening; Importance and scope of floriculture and landscape gardening. (2 Lectures)

**Unit 2:**Nursery Management and Routine Garden Operations: Sexual and vegetative methods of propagation; Soil sterilization; Seed sowing; Pricking; Planting and transplanting; Shading; Stopping or pinching; Defoliation; Wintering; Mulching; Topiary; Role of plant growth regulators. (**8 lectures**)

**Unit 3:**Ornamental Plants: Flowering annuals; Herbaceous perennials; Divine vines; Shade and ornamental trees; Ornamental bulbous and foliage plants; Cacti and succulents; Palms and Cycads; Ferns and Selaginellas; Cultivation of plants in pots; Indoor gardening; Bonsai.

# (4 lectures)

**Unit 4:**Principles of Garden Designs: English, Italian, French, Persian, Mughal and Japanese gardens; Features of a garden (Garden wall, Fencing, Steps, Hedge, Edging, Lawn, Flower beds, Shrubbery, Borders, Water garden. Some Famous gardens of India. (**4 lectures**)

**Unit 5:**Landscaping Places of Public Importance: Landscaping highways and Educational institutions. **(4 lectures)** 

**Unit 6:**Commercial Floriculture: Factors affecting flower production; Production and packaging of cut flowers; Flower arrangements; Methods to prolong vase life; Cultivation of Important cut flowers (Carnation, Aster, Chrysanthemum, Dahlia, Gerbera, Gladiolous, Marigold, Rose, Lilium, Orchids).

(6 lectures)

Unit 7:Diseases and Pests of Ornamental Plants.

(2 lectures)

# **Suggested Readings**

1. Randhawa, G.S. and Mukhopadhyay, A. 1986. Floriculture in India. Allied Publishers.

# **Skill Enhancement Course**

**SEC-V: Medicinal Botany** 

(Credits 2)

Lectures: 30

**Unit 1:**History, Scope and Importance of Medicinal Plants. Indigenous Medicinal Sciences; Definitionand Scope-Ayurveda: History, origin, panchamahabhutas, saptadhatu and tridosha concepts, Rasayana, plants used in ayurvedic treatments, Siddha: Origin of Siddha medicinal systems, Basis of Siddha system, plants used in Siddha medicine. Unani: History, concept: Umoore-tabiya, tumors treatments/ therapy, polyherbal formulations.(**10 Lectures**)

Unit 2: Conservation of endangered and endemic medicinal plants. Definition: endemic and endangered medicinal plants, Red list criteria; In situ conservation: Biosphere reserves, sacred groves, National Parks; Ex situ conservation: Botanic Gardens, Ethnomedicinal plant Gardens. Propagation of Medicinal Plants: Objectives of the nursery, its classification, important components of a nursery, sowing, pricking, use of green house for nursery production, propagation through cuttings, layering, grafting and budding. (10 Lectures)

**Unit 3:** Ethnobotany and Folk medicines. Definition; Ethnobotany in India: Methods to study ethnobotany; Applications of Ethnobotany: National interacts, Palaeo-ethnobotany. folk medicines of ethnobotany, ethnomedicine, ethnoecology, ethnic communities of India. Application of natural products to certain diseases- Jaundice, cardiac, infertility, diabetics, Blood pressure and skin diseases. **(10 Lectures)** 

- 1. Trivedi P C, 2006. Medicinal Plants: Ethnobotanical Approach, Agrobios, India.
  - 2. Purohit and Vyas, 2008. Medicinal Plant Cultivation: A Scientific Approach, 2<sup>nd</sup> edn. Agrobios, India.

# Skill Enhancement Course SEC-VI: Plant Diversity and Human Welfare

(Credits 2)

Lectures: 30

**Unit 1:** Plant diversity and its scope- Genetic diversity, Species diversity, Plant diversity at theecosystem level, Agrobiodiversity and cultivated plant taxa, wild taxa. Values and uses of Biodiversity:Ethical and aesthetic values, Precautionary principle, Methodologies for valuation, Uses of plants, Uses of microbes. **(8 lectures)** 

**Unit 2:Loss of Biodiversity:** Loss of genetic diversity, Loss of species diversity, Loss of ecosystem diversity, Loss of agrobiodiversity, Projected scenario for biodiversity loss, **Management of Plant Biodiversity:** Organizations associated with biodiversity management-Methodology for execution-IUCN, UNEP, UNESCO, WWF, NBPGR; Biodiversity legislation and conservations, Biodiversity information management and communication. **(8 lectures)** 

**Unit 3:Conservation of Biodiversity:** Conservation of genetic diversity, speciesdiversity and ecosystem diversity, *In situ* and *ex situ* conservation, Socialapproaches to conservation, Biodiversity awareness programmes, Sustainable development. **(8 lectures)** 

**Unit 4: Role of plants in relation to Human Welfare**; a) Importance of forestry their utilization and commercial aspects b) Avenue trees, c) Ornamental plants of India. d) Alcoholic beverages through ages. Fruits and nuts: Important fruit crops their commercial importance. Wood and its uses. (6 lectures)

# **Suggested Readings**

1. Krishnamurthy, K.V. (2004). An Advanced Text Book of Biodiversity - Principles and Practices. Oxford and IBH Publications Co. Pvt. Ltd. New Delhi

#### **Skill Enhancement Course**

**SEC-VII: Ethnobotany** 

(Credits 2) Lectures: 30

# **Unit 1: Ethnobotany**

(6 Lectures)

Introduction, concept, scope and objectives; Ethnobotany as an interdisciplinary science. The relevance of ethnobotany in the present context; Major and minor ethnic groups or Tribals of India, and their life styles. Plants used by the tribals: a) Food plants b) intoxicants and beverages c) Resins and oils and miscellaneous uses.

# **Unit 2: Methodology of Ethnobotanical studies**

(6 lectures)

a) Field work b) Herbarium c) Ancient Literature d) Archaeological findings e) temples and sacred places.

# **Unit 3: Role of ethnobotany in modern Medicine(10 lectures)**

Medico-ethnobotanical sources in India; Significance of the following plants in ethno botanical practices (along with their habitat and morphology) a) Azadiractha indica b) Ocimum sanctum c) Vitex negundo. d) Centella asiatica e) Houttuynia cordata f) Tinospora sinensis g) Senna alata h) Paederia foetida. Role of ethnobotany in modern medicine with special example Rauvolfia sepentina, Andrographis paniculata, Artemisia, Withania.

Role of ethnic groups in conservation of plant genetic resources. Endangered taxa and forest management (participatory forest management).

# **Unit 4: Ethnobotany and legal aspects**

(8 lectures)

Ethnobotany as a tool to protect interests of ethnic groups. Sharing of wealth concept with few examples from India. Biopiracy, Intellectual Property Rights and Traditional Knowledge.

- 1) S.K. Jain, Manual of Ethnobotany, Scientific Publishers, Jodhpur, 1995.
- 2) S.K. Jain (ed.) Glimpses of Indian. Ethnobotny, Oxford and I B H, New Delhi 1981
- 3) Lone et al., Palaeoethnobotany

- 4) S.K. Jain (ed.) 1989. Methods and approaches in ethnobotany. Society of ethnobotanists, Lucknow, India.
- 5) S.K. Jain, 1990. Contributions of Indian ethnobotny. Scientific publishers, Jodhpur.
- 6) Colton C.M. 1997. Ethnobotany Principles and applications. John Wiley and sons Chichester
- 7) Rama Ro, N and A.N. Henry (1996). The Ethnobotany of Eastern Ghats in Andhra Pradesh, India.Botanical Survey of India. Howrah. 8) Rajiv K. Sinha Ethnobotany The Renaissance of Traditional Herbal Medicine INA –SHREE Publishers, Jaipur-1996 9) Faulks, P.J. 1958. An introduction to Ethnobotany, Moredale pub. Ltd.

# Skill Enhancement Course SEC-VIII: Mushroom Culture Technology

(Credits 2)

Lectures: 30

**Unit 1:**Introduction, history. Nutritional and medicinal value of edible mushrooms; Poisonous mushrooms. Types of edible mushrooms available in India - *Volvariella volvacea, Pleurotus* 

citrinopileatus, Agaricus bisporus.

(5 Lectures)

**Unit 2:** Cultivation Technology: Infrastructure: substrates (locally available) Polythene bag, vessels, Inoculation hook, inoculation loop, low cost stove, sieves, culture rack, mushroom unit (Thatched house) water sprayer, tray, small polythene bag. Pure culture: Medium, sterilization, preparation of spawn, multiplication. Mushroom bed preparation paddy straw, sugarcane trash, maize straw, banana leaves. Factors affecting the mushroom bed preparation - Low cost technology, Composting technology in mushroom production. (**12 Lectures**)

**Unit 3:** Storage and nutrition: Short-term storage (Refrigeration - upto 24 hours) Long term Storage (canning, pickels, papads), drying, storage in saltsolutions. Nutrition - Proteins - amino acids, mineral elements nutrition - Carbohydrates, Crude fibre content - Vitamins.

(8 Lectures)

Unit 4:Food Preparation :Types of foods prepared from mushroom.Research Centres - National level and Regional level. Cost benefit ratio - Marketing in India and abroad,
 Export Value. (5 lectures)

- 1. Marimuthu, T. Krishnamoorthy, A.S. Sivaprakasam, K. and Jayarajan. R (1991) Oyster Mushrooms, Department of Plant Pathology, Tamil Nadu Agricultural University, Coimbatore.
- 2. Swaminathan, M. (1990) Food and Nutrition. Bappco, The Bangalore Printing and Publishing Co. Ltd., No. 88, Mysore Road, Bangalore 560018.
- 3. Tewari, Pankaj Kapoor, S.C., (1988). Mushroom cultivation, Mittal Publications, Delhi.
- 4. Nita Bahl (1984-1988) Hand book of Mushrooms, II Edition, Vol. I & Vol. II.

#### **Skill Enhancement Course**

# **SEC-IX:** Intellectual Property Rights

(Credits 2)

Lectures: 30

# **Unit 1: Introduction to intellectual property right (IPR)** (2 lectures)

Concept and kinds. Economic importance. IPR in India and world: Genesis and scope, some important examples.IPR and WTO (TRIPS, WIPO).

Unit 2 : Patents (3 Lectures)

Objectives, Rights, Patent Act 1970 and its amendments. Procedure of obtaining patents, Working of patents. Infringement.

# Unit 3: Copyrights (3 Lectures)

Introduction, Works protected under copyright law, Rights, Transfer of Copyright, Infringement.

Unit4: Trademarks (3 Lectures)

Objectives, Types, Rights, Protection of goodwill, Infringement, Passing off, Defences, Domain name.

# **Unit 5: Geographical Indications**

(3 Lectures)

Objectives, Justification, International Position, Multilateral Treaties, National Level, Indian Position.

# **Unit 6:Protection of Traditional Knowledge**

(4 Lectures)

Objective, Concept of Traditional Knowledge, Holders, Issues concerning, Bio-Prospecting and Bio-Piracy, Alternative ways, Protectability, needfor a Sui-Generis regime, Traditional Knowledge on the International Arena, at WTO, at National level, Traditional Knowledge Digital Library.

# **Unit 7: Industrial Designs**

(2 Lectures)

Objectives, Rights, Assignments, Infringements, Defences of Design Infringement

# **Unit 8: Protection of Plant Varieties**

(2 Lectures)

Plant Varieties Protection-Objectives, Justification, International Position, Plant varieties protection in India. Rights of farmers, Breeders and Researchers. National gene bank, Benefit sharing. Protection of Plant Varieties and Farmers' Rights Act, 2001.

# **Unit 9:Information Technology Related Intellectual Property Rights (4 Lectures)**

Computer Software and Intellectual Property, Database and Data Protection, Protection of Semi-conductor chips, Domain Name Protection

# Unit 10: Biotechnology and Intellectual Property Rights. (4 Lectures)

Patenting Biotech Inventions: Objective, Applications, Concept of Novelty, Concept of inventive step, Microorganisms, Moral Issues in Patenting Biotechnological inventions.

- 1. N.S. Gopalakrishnan & T.G. Agitha, (2009) Principles of Intellectual Property Eastern Book Company, Lucknow.
- 2. Kerly's Law of Trade Marks and Trade Names (14th Edition) Thomson, Sweet & Maxweel.
- 3. Ajit Parulekar and Sarita D' Souza, (2006) Indian Patents Law Legal & Business Implications; Macmillan India Ltd.
- 4. B.L.Wadehra (2000) Law Relating to Patents, Trade Marks, Copyright, Designs & Geographical Indications; Universal law Publishing Pvt. Ltd., India.
- 5. P. Narayanan (2010) Law of Copyright and Industrial Designs; Eastern law House, Delhi.

# Skill Enhancement Course SEC-X: Tea Plantation and Management

(Credits 2) **Lectures: 30** 

Unit 1 (8 Lecturers)

History of tea cultivation, origin of tea drinking practice, Cultivation of tea in India and other countries, Cultivation of tea in Assam Science of tea, classification, botanical name, growth and characteristics of tea plant, morphology and anatomy of tea plants

Unit2 (4 Lecturers)

Climate and tea production, temperature, rainfall, humidity, sunshine, shade trees, soil characteristics, organic matter, soil nutrients, nutrients application.

Unit 3 (4 Lecturers)

Tea culture and Propagation techniques, seed propagation, vegetative propagation, grafting, nursery management

Unit 4 (6 Lecturers)

Selection of planting sites, land preparation, plant spacing and staking, irrigation, weed and pest control, Tea disease and control measure. Manuring , pruning, tipping and plucking, shade tree nursery

Unit 5 (8 Lecturers)

Production and processing of tea leaves: Black tea, Green tea and Oolong tea, chemistry of tea manufacturing and tea quality; tea grades; storing of tea; Organic tea preparation, instant tea, herbal tea .Cheapest hygienic beverage, health benefits of tea, employment generation, revenue earner.

- 1. Tea Cultivation in the Plains of North East India by A. P. Das, S. E. Kabir Regency Publications
- 2. Global Advance in Tea Science Paperback June 1, 2002 by N. K. Jain
- 3. James Norwood Pratt's Tea Dictionary by James Norwood Pratt and Devan Shah
- 4. Global tea scienceCurrent Status and Future Needs Editors